



### Annual Financial Report Year Ending 31 March 2021

### Contents

Annual Governance Statement	3
Narrative Statement	12
Statement of Responsibilities	21
Auditors Report	22
Statement of Accounts	
Core Financial Statements:	
Comprehensive Income and Expenditure Statement	29
Movement in Reserves Statement	30
Balance Sheet	31
Cash Flow Statement	32
Notes to the Accounts:	
Note 1 – Statement of Accounting Policies	33
Disclosure Notes to the Core Financial Statements	46
Memorandum Notes	
Collection Fund and associated Disclosure Notes	94
Glossary	97



### Annual Governance Statement

### 1. Scope of Responsibility

- 1.1 West Berkshire Council is responsible for ensuring that its business is conducted in accordance with the law and proper standards, and that public money is safeguarded, properly accounted for, and used economically, efficiently and effectively. West Berkshire Council also has a duty under the Local Government Act 1999 to make arrangements to secure continuous improvement in the way in which its functions are exercised, having regard to a combination of economy, efficiency and effectiveness.
- 1.2 In discharging this overall responsibility, West Berkshire Council is responsible for putting in place proper arrangements for the governance of its affairs and facilitating the effective exercise of its functions, which includes arrangements for the management of risk.
- 1.3 This Statement explains how West Berkshire Council has complied with the Code and also meets the requirements of regulation 6(1)(a) of the Accounts and Audit Regulations

- 2015 in relation to the review of its system of internal control in accordance with best practice, and that the review be reported in an Annual Governance Statement.
- 1.4 The Council is currently undertaking a comprehensive review of its Constitution to improve its governance and decision making. The Council is also delivering an action plan following a corporate peer challenge led by the Local Government Association November 2019.

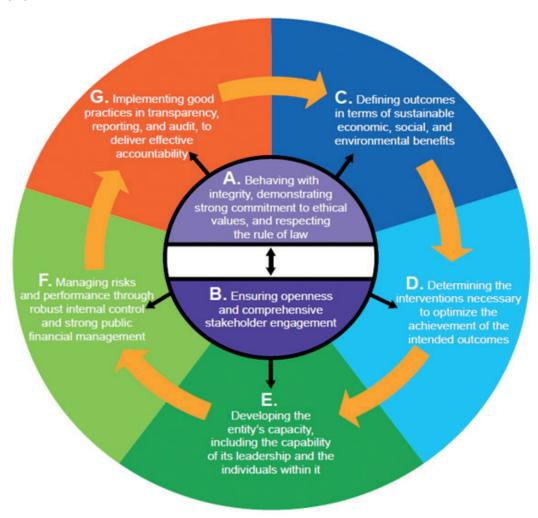
### 2. The Purpose of the Governance Framework

2.1 The purpose of the governance framework is to ensure that the authority directs and controls its activities in a way that meets standards of good governance and is accountable to the community. It does this by putting in place an organisational culture and values which drive a responsible approach to the management of public resources, supported by appropriate systems and processes, and ensuring that these work effectively. It works with the Council's Performance Management Framework to ensure that the Council has in place strategic objectives reflecting the

- needs of the community and is monitoring the achievement of these objectives through delivery of appropriate, cost-effective services.
- The system of internal control is a significant part of that framework and is designed to manage risk to a reasonable level. It cannot eliminate all risk of failure to achieve policies. aims and objectives and can therefore only provide reasonable and not absolute assurance of effectiveness. The system of internal control is based on an ongoing process designed to identify and prioritise the risks to the achievement of West Berkshire Council's policies, aims and objectives, to evaluate the likelihood of those risks being realised and the impact should they be realised, and to manage them efficiently, effectively and economically.
- 2.3 The governance framework has been in place at West Berkshire Council for the year ended 31 March 2021 and up to the date of approval of the Statement of Accounts. The Governance and Ethics Committee approved a Code of Local Governance at its meeting in April 2021 which supports the framework for the compilation of the Annual Governance Statement.

### 3. The Principles of Good Governance

3.1 The CIPFA/SOLACE framework
Delivering Good Governance in
Local Government sets out seven
core principles of good governance,
these are:



### 4. Methodology for preparing the Annual Governance Statement

- 4.1 The Annual Governance Statement has been prepared using a process similar to that used in the previous year, where it is including
  - Review of the annual Internal Audit report and quarterly internal audit progress reports;
  - The work of the Finance and Governance Group reviewing the Constitution on an annual basis and referring changes to the Governance and Ethics Committee and Council;
  - The Governance and Ethics Committee approves the Annual Governance Statement at the same time as the final approval of the financial statements, and is signed off by the Chief Executive or Section 151 officer and Leader of the Council;
  - Review of the Corporate risk Register by the Corporate Board and Governance and Ethics Committee;
  - Responding positively to external regulators such as OFSTED, the Information Commissioner, the Local Government Ombudsman and external auditor Grant Thornton.

#### 5. The Governance Framework

- 5.1 There are a number of key elements to the systems and processes that comprise the Council's governance arrangements. These elements form our local code of Governance and these are underpinned by the CIPFA / SOLACE framework above and core principles of good governance which are:- Focusing on the purpose of the authority and on outcomes for the local community and creating and implementing a vision for the local area.
  - Members and Officers working together to achieve a common purpose with clearly defined functions and roles.
  - Promoting values for the authority and demonstrating the values of good governance through upholding high standards of conduct and behaviour.
  - Taking informed and transparent decisions which are subject to effective scrutiny and managed risk.
  - Developing the capacity and capability of Members and officers to be effective.
  - Engaging with local people and other stakeholders to ensure robust public accountability

5.2 The Council has arrangements for managing risk in its Risk Management Strategy which was approved at the Governance and Ethics Committee in April 2021.

### 6. Review of effectiveness

- 6.1 The authority has a statutory responsibility for conducting, at least annually, a review of the effectiveness of its governance framework including the system of internal control. The review of effectiveness is informed by the work of Heads of Service / Service Directors who have responsibility for the development and maintenance of a sound governance environment.
- 6.2 This review is articulated in the Code of Corporate Governance approved by the Governance and Ethics Committee in April 2021.
- 6.3 It is also important to reflect on the previous year's key areas for improvement and well as a review of governance for the year past. The Covid pandemic put a lot of pressure on the Council's governance structures. For much of the year the Council was operating through an emergency planning framework with 'GOLD' meetings taking place weekly. Though specifically in

- respect of the Covid response, the GOLD meetings did change the usual governance framework and meant that a lot of the Council's focus was on the Covid pandemic and supporting residents and businesses. The Council did continue to operate its usual governance processes and these were moved online with Council meetings taking place virtually throughout 2020-21 alongside all Council business through its various governance boards and groups. This meant that the Council was still able to undertake its core functions as well as operate in response to the Covid pandemic.
- 6.4 For 2020-21 the AGS had four areas for improvement; two of these, project capacity and asset management have been continued through into 2021-22, and two have been removed from the AGS. These two areas were:
  - Delivering effective engagement
  - Commercial investments
- 6.5 In 2020-21 the Executive approved a new communication and engagement strategy<sup>1</sup>. This set out enhancements to be made and also reflected on the positive work completed during the pandemic.

Though not all actions are complete, this has been removed from the AGS as progress has been demonstrated and it ceases to remain a key issue for improvement.

6.6 The commercial investments theme has been removed as the Council. per the decision at the Budget meeting in March 2021, has ceased new acquisitions of commercial property. The governance around the monitoring of these investment is robust. The issue did include transformation and future commercial opportunities; this will be kept under close consideration during 2021-22 because, though the Government has ruled out access to the Public Works Loans Board to borrow primarily for yield, the Council will be seeking to transform its services continually and there will be a range of projects to support this.

<sup>&</sup>lt;sup>1</sup> http://decisionmaking.westberks.gov.uk/ieDecisionDetails.aspx?AIId=59870

### 7. Key Governance areas for improvement

7.1 The Council faces a number of issues and areas of significant change that will require consideration and action as appropriate over the coming years and these are:

Issue	Detail	Action	Owner/Date
Capacity to deliver projects	Ensuring that the Council has sufficient and appropriately qualified staff to deliver its programme of projects while maintaining frontline services to residents and businesses. Core to delivering the refreshed Council Strategy	Additional resources and effective management of the project governance structure following the S&G restructure	Strategic Director (S&G) -March 2022
Improving Asset Management	Ensuring that the Council maintains a comprehensive, asset register, that supports its decision making process for the enhancement, disposal and maintenance of assets.  Recommendation from Internal Audit and within previous Annual Governance Statement	Completion of outstanding audit actions to be finalised in line with the Internal Audit report	Head of Finance - October 2021
Digital Transformation	Ensuring that the Digital strategy has a complete delivery plan that supports the digital enhancements that the Council wishes to make in light of ways of working established through the Covid pandemic as well as to drive service improvements and efficiencies.	Customer First Programme Board to approve and manage the Digital delivery plan	CFPB (Chairman) -March 2022

### 8. Assurance Summary

- 8.1 Good governance is about operating properly. It is the means by which the Council shows that it is taking decision for the good of its residents, in fair, equitable and open way. It also requires standards of behaviour that support good decision making - collective and individual integrity. openness and honesty. It is the foundation for the effective delivery of good quality services that meet the needs of the users. It is fundamental to demonstrating that public money is well spent. Without good governance, the Council would find it difficult to operate services successfully.
- 8.2 The Internal Audit Opinion for 2020/21 is that the Council's framework of governance, risk management and management control is 'reasonable' and that audit testing carried out during the year has demonstrated controls to be working in practice. The assessments contained within this document highlight that there are effective arrangements in place to deliver good governance but that four key areas are highlighted to further improve our governance.

8.3 We propose, over the coming year, to take steps to address the above matters to further enhance our governance arrangements. We are satisfied that these steps will address the need for improvements that were identified in our review of effectiveness and will monitor their implementation and operation during the year and as part of our next annual review.



Mull

Lea Dillon
Leader
of the Council
Date: 25 September

2023

Nigel hym


Nigel Lynn Chief Executive

Date: 25 September 2023

### Action plan – 2020-21

Item	Action	Responsible officer	Progress
Delivering effective engagement -ensuring effective engagement with stakeholders through which to hear the voice of the resident more	Completion of a new Engagement Strategy and approach	Chief Executive	Complete
Capacity to deliver projects - ensuring that the Council has sufficient and appropriately qualified staff to deliver its programme of projects while maintaining frontline services to residents and businesses	Rollout of training programme on new project methodology across management	Performance, Research and Consultation Manager	Partially complete – paused due to C-19
	All new projects to be supported by business case through the project methodology	Performance, Research and Consultation Manager	Complete
	Regular monitoring and management through corporate project governance	Service Director (Strategy and Governance)	Complete

Item	Action	Responsible officer	Progress
Improving Asset Management - ensure that the Council maintains	Completion of all outstanding Internal audit recommendations	Head of Finance and Property	September 2021
a comprehensive, asset register, that supports its decision making process for the enhancement, disposal and maintenance of assets	Completion of Asset challenge process through all asset types	Property Services Manager	July 2022
Commercial activity	The Council's significant investment in commercial property, transformation programme and pursuing commercialisation opportunities will continue to require effective governance arrangements relating to any proposed changes	Service Director (Strategy and Governance)	Complete  – all activity ceased and existing governance in place



## Executive Director's Narrative Statement 2020/21

#### 1. Finance and Resources

The 2020-21 financial year saw the Council return a surplus overall to increase its General Fund by over £4 million. As detailed further, there have been a significant amount of other transactions that support this position including substantial Government funding support during the Covid pandemic. In financial terms, the 2020-21 year has been extra-ordinary, with additional funding for the Council, business and residents nearly equivalent to Council's annual budget being supplied. The impact of this support and the continued impact of the pandemic will continue to be felt into future financial years. The other significant change in the financial statements for this year is that the Council has a negative balance sheet driven by the increase to the overall pension deficit; both of these themes are referred to below.

The future of Local Government finance contains plenty of uncertainty. The impact of the Covid pandemic will be felt for a number of years and is likely to change how public services are delivered in the long term. The Government Spending Review (SR20) that was announced in November 2020 was for a one year period for Local Government, given the significant uncertainty over the public finances. The absence of a longer term financial envelope for Local Government does mean that there remains significant uncertainty over the financial position from 2022-23. The Council has had an ongoing focus on ensuring strong financial management and resilience to ensure that, irrespective of this uncertainty, that it has sufficient financial reserves as well as a medium term financial planning framework, to continue to operate its services to the public and deliver the Council Strategy.

#### 2. COVID-19 Pandemic

The Covid pandemic has had a considerable impact on the Council. The Government's lockdown, announced on 23rd March 2020, resulted in many businesses being forced to close – significantly impacting on the local economy. Subsequent regional and national lockdowns over the course of 2020/21 have further impacted on the Council's finances.

During financial year 2020/21, the Council has incurred substantial losses across many of its income streams. These include parking, licensing fees, registrars and planning fees. On the expenditure front, key areas of additional pressure have included accommodation and support for rough sleepers, and additional costs in supporting our most vulnerable adults and children. The Government's emergency Covid funding for local authorities has been substantial. Supported by Central Government grant funding of £113m and £5m of Clinical Commissioning Group (CCG) funding, the Council has undertaken a range of activities within the district and distributed business rate reliefs. £101m of funding received has been spent or distributed, £6m put to a Covid reserve and £10m carried forward to 2021/22 to

address future impacts from the pandemic. Without Emergency Grant funding supplied by Government for expenditure and income compensation, and Adult Social Care funding from the CCG, the Council would be facing an over spend of nearly £10m, which would likely have put the Council far below the minimum level of reserves resulting in some significant impacts on service activity.

Moving forward, the Council will continue to develop its Medium Term Financial Strategy (MTFS) in recognition of the impact of the pandemic and the Council's revised strategic objectives, including Recovery work. The Council continues to pride itself on ensuring services deliver high outcomes and offer value for money, sound and prudent financial management supports this objective. The outturn for the financial year 2020/21 will help to support the Council's resilience as well as having continued to deliver a wide range of well received services, whilst continuing to respond to the long term impacts of the Covid pandemic.

#### 3. District of West Berkshire

West Berkshire spans 272 square miles. The district lies at the convergence of two key roads – the M4 and the A34, both providing direct links with key urban centres in the southern region (London, Reading, Southampton, Bristol, Oxford and Swindon). The district has good rail links, with London less than an hour away and further connections, via Reading, to all the mainline routes throughout the country.

The district services an estimated population of 158,450, split between a demographic of 127,882 under 65 year olds and 30,568 residents over 65 years old. District residents predominately reside within Newbury, Thatcham, Hungerford and the urban areas of Tilehurst, Purley on Thames and Calcot, in the East of the district. The average employment rate is 83.0% compared to the Great Britain average of 75.4%. The rate of violent crime per 1,000 population across the district is 17.13 compared to a rate of 22.96 across the Thames Valley Police area.

#### 4. West Berkshire Council

The Council became a single tier (unitary) Authority following the dissolution of Berkshire County Council on 1 April 1998. The Council accumulated increased powers and the surrounding district became West Berkshire District: this boundary formerly belonging to Berkshire County Council (within the district of Newbury District Council). Newbury District Council had been formed on 1 April 1974 following the amalgamation of The Newbury Borough Council, The Rural District Council of Hungerford, The Rural District Council of Newbury, The Rural District Council of Bradfield and The Rural District Council of Wantage.

The Council provides over 700 functions across the district and supports 66,000 households. 95.7% of schools in the area have been judged good or better by Ofsted as at 31st December 2020.

The Council is made up of 43 Councillors who are elected every four years by the people registered to vote in West Berkshire. There are 24 electoral wards, each ward is represented by up to three Councillors. Politically the Council is currently composed of 24 Conservatives, 16 Liberal Democrats and three Green Party Councillors.

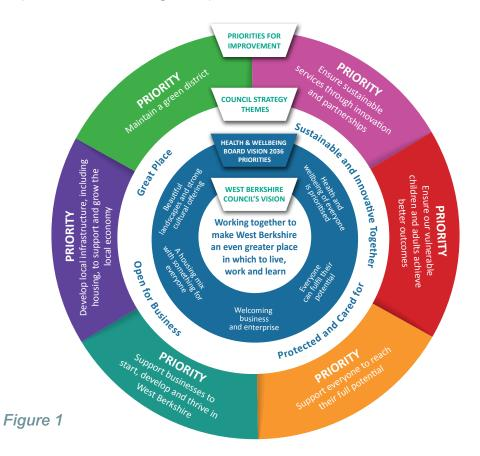
### 5. Council Strategy

The Council Strategy was refreshed in 2020/21 with a renewed focus on six priority areas (as detailed in Figure 1 below). There is an accompanying action plan to deliver the strategy by March 2023. In light of Covid-19, the Council Strategy and a number of supporting strategies have been reviewed to consider the implications of the outbreak on our future work. These are available on the Council's webpages at: https://info.westberks.gov.uk/policies

### 6. Councils Performance **Achievements**

The Council has a formal quarterly process for measuring performance against strategic objectives. As at 31 March 2021, a total of 17 key accountable measures formed part of the reporting framework which monitors the Council's progress against the core business areas included in the Council Strategy.

Provisional end of year results (Figure 2) show that strong performance has been maintained despite the Covid-19 pandemic. Targets for 10 measures (59%) were achieved and were (RAG) rated 'Green'. Seven measures (41%) were not achieved and were RAG Rated 'Red' (some as a result of conscious decisions of the Council in order to save lives and livelihoods of West Berkshire residents).



### Q4 2020 - 2021 Council Strategy Core Business Performance Measures

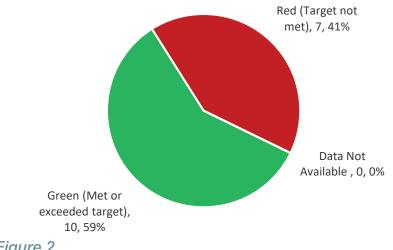


Figure 2

Another component of the performance reporting framework focuses on the progress against delivery of the Council Strategy's Priorities for Improvement. The graphic below (*Figure 3*) illustrates results achieved against each priority for improvement.

Performance information was available for 35 performance measures and an additional 10 were either baselining measures or unable to report (e.g. as a result of school exams not taking place for 2019/20 academic year).

### 7. Financial Performance: Response to the Covid Pandemic

The 2020/21 financial year presented a significant number of financial challenges for the Council in supporting residents and local businesses. These challenges were addressed via the Council's operation within an emergency planning operating structure, with further details described within the Annual Governance Statement (Section 6.3). The 2020/21 net revenue budget of £131m was set in March 2020, however, before the start of the financial year, the country was in national lockdown due to the Covid pandemic. The Council has played a significant part in responding to the pandemic, supported by Central Government grant funding. Central Government grant funding of £113m and £5m CCG funding, was received, enabling support of a range of activities within the

district and distribute business rate reliefs. £101m has been spent or distributed, £6m put to a Covid reserve and £10m carried forward to 2021/22.

Without Emergency Grant funding supplied by Government for expenditure and income compensation, and Adult Social Care funding from the CCG, the Council would be facing a significant over spend, which would likely have put the Council far below the minimum level of reserves resulting in some immediate ceasing of service activity.

Figure 4 (below) notes that revenue outturn of £4.6 million underspend is net of £5 million of transfers to reserves. The under spend will be added to the Council's general reserves, of which over £2m has already been allocated to support the 2021/22 budget, to balance the financial impact of the pandemic on residents with the cost pressures the Council faces.

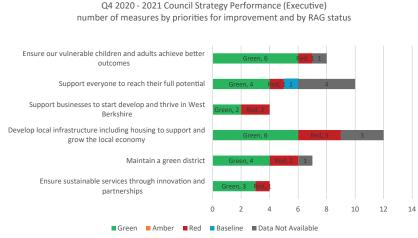


Figure 3

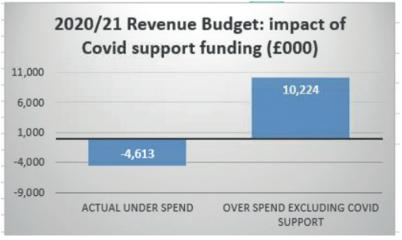


Figure 4

### 8. Financial Performance – Financial Context of the Council

Figure 5 details that at the Balance Sheet date of 31 March 2021 the Council holds total assets of £703.4 million which include:

- Operational land and buildings of £538.9 million
- Investment property of £66.3 million

Total liabilities of £716.2 million include:

- Long term borrowing of £210.3 million
- The pension scheme potential future liability of £420.4 million

The Council's Balance Sheet includes £98.9 million of usable reserves available to fund future spending plans and £111.7 million (negative) of unusable reserves. The overall Balance Sheet position as at 31.3.2021 is a negative balance of £12.8 million.

The main driver for the negative Balance Sheet position is the pension liability. The pension liability as at 31.3.2021 has grown by £127.3 million to £420.4 million. The pension fund liability is determined by the external actuaries and the performance of The Royal Berkshire Pension Fund. The key contributing factor to the increase between 31.3.2020 and 31.3.2021 is a fall in bond

rates between 31.3.2020 and 31.3.2021 (bond rates are used to discount to present value, a lower bond rate results in a higher value placed on the present value, thus increasing the liability).

As the collecting authority the Council's Balance Sheet has been impacted through a substantial increase in the Collection Fund deficit between 31.3.2020 (£7.4 million) and 31.3.2021 (£23.1 million) as a result of extraordinary circumstances relating to the Covid pandemic. *Figure 6* summarises that the financial downturn has caused collection rates to be substantially lower than those estimated, whilst the

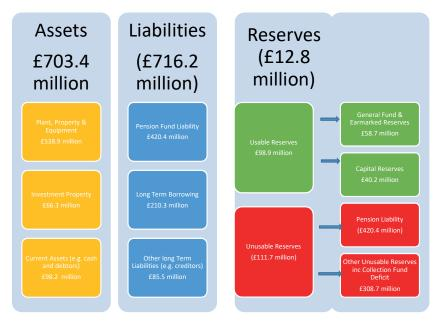


Figure 5 - Summary Balance Sheet as at 31.3.2021

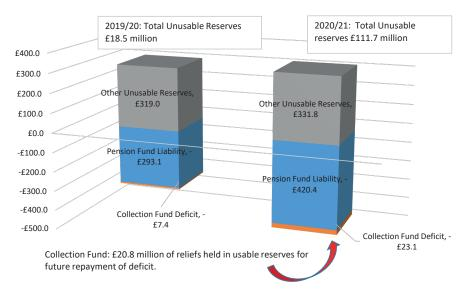


Figure 6 - Comparison of Unusable Reserves 2019/20 and 2020/21 in £ms

Government has introduced emergency rate reliefs for particular business sectors and compensation schemes for Councils. The collective Collection Fund deficit as at 31.3.2021 is broken down into Council Tax (deficit of £1.5 million) and Business Rates (deficit of £21.6 million). Compensatory reliefs totalling £20.8 million (Council tax £1 million and Business Rates £19.8 million) are held within usable reserves to mitigate the impact of the deficit in future years.

#### 9. Total Resources

#### **Council Assets**

Figure 7 below shows that the Council's assets have grown by £47.8 million to £703.4 million as at 31.3.2021. Operational assets have increased in value over the period as a result of significant investment by the Council.

During the financial year £37 million was invested on operational assets and community based assets through the Council's approved capital programme. Key projects undertaken include:

- Investing in the Council's corporate estate.
- Improved cycle paths, transport management systems, roads, bridges and footpaths. Including responding to the Active Travel

- agenda implemented by Central Government as a response to the Covid pandemic.
- Investment into education facilities including development of an additional primary school.
- Investment into green initiatives inclusive of solar photovoltaics.

The Council's investment property portfolio incurred a minor downward revaluation of £255k as a result of market uncertainty in response to the pandemic, as at 31.3.2021 the portfolio held a balance of £66.3 million. The Council incurred success in year by agreeing a tenant for one property which had remained vacant. The portfolio continues to provide additional net income of approximately £500k per annum to the Council to support delivery of core Council services.

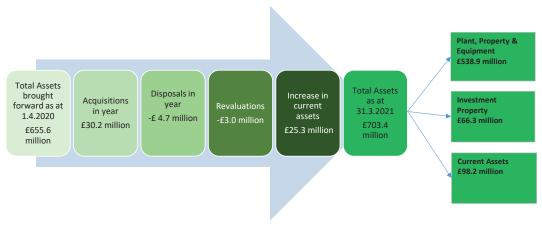


Figure 7 - Assets as at 31.3.2021

#### **Council Reserves**

In respect of the overall reserves position (shown in Figure 8), usable reserves have increased to £98.9 million as at 31.3.2021. The increased usable reserves balance is inclusive of £20.8 million of section 31 reliefs provided by Government to offset the Collection Fund deficit of £23.1 million held in unusable reserves. A further £5.9 million of funding is earmarked in a ring-fenced reserve to respond to impacts of the pandemic in future financial years. Usable reserves are split between capital reserves of £40.2 million and revenue reserves of £58.7 million. Capital reserves are inclusive of £1 million of capital receipts which will be applied to transformational projects over the course of the approved Council Strategy under the Flexible Use of Capital Receipts Policy.

Unusable reserves have been impacted by the Pension Fund liability of £420.4 million, the Collection Fund Deficit of £23.1 million and the Dedicated Schools Grant deficit of £1.4 million which due to a change of accounting treatment in 2020/21 is now held within unusable reserves. Unusable reserves are amounts set aside that the Council is unable to use to fund expenditure because they are unrealised or notional, i.e. they are not cash backed and relate to accounting adjustments.

The advisory Section 151 General Fund level for financial year 2021/22 is 5 percent of the Council's approved net revenue budget of £137 million, as at 31.3.2021 the General Fund net of earmarked reserve provision is £12.1 million. Overall the Council's usable reserves remain robust to enable the Council to respond to planned and unseen future events.

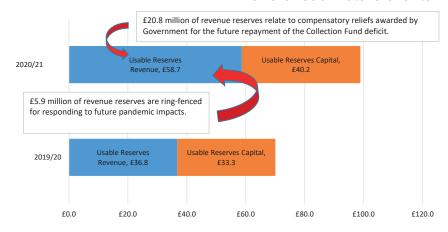


Figure 8 - Comparison of Usable Reserves 2019/20 and 2020/21 in £ms

### 10. Future Challenges, Medium Term Financial Planning (MTFS)

The Council projects its finances over the medium term to ensure it is in a sustainable position to deliver essential public services and finance the delivery of its corporate plans. The MTFS looks to a four year horizon; enough to provide some stability over an increasingly volatile financial future, but short term enough so that the first year represents the budget proposals for 2021-22, and for the next three years there are a variety of themes included which form the basis of the future savings areas. The MTFS also includes information on financing the capital strategy and how the scale and profile of this strategy has an impact on the overall financial position of the Council. The longer term outlook is dominated by three key factors; firstly, the macro-economic recovery from the Covid-19 pandemic and the impact that this will have on the UK economy; secondly the impact on public finances of future Spending Reviews, and thirdly, the long awaited fair funding review and proposed further business rates retention proposals for 2022-23 and beyond which should have a significant impact on the Council's finances and hopefully provide some longer term financial planning certainty.

The delivery of the MTFS cannot occur through the Council alone. A significant

proportion, 50%, of the Council's budget is delivered through partners in the private, public and voluntary sectors. The Council's proposals for future financial stability will involve all of these partners, including where there are proposals to invest in infrastructure, deliver core services and transform how the Council delivers its services in the future.

The delivery of the strategy is also dependent on the Government and most importantly the MHCLG (Ministry of Housing, Communities and Local Government) review of 'fair funding' and further business rates retention.

This fair funding review was originally due to impact on the 2020-21 budget but is now most likely to come into effect from 2022-23. The Review has not been consulted upon yet, so figures included in the MTFS are indicative, but the working assumption in the MTFS is:

- No new additional monies are provided to the Council
- The notion of no 'negative RSG (Revenue Support Grant) is maintained and incorporated into the new fair funding model
- That there is a hard reset of business rates to a new baseline so growth above the existing baseline is not

- retained by WBC at a cost of £4m p.a. but a transitional funding scheme comes into place to mitigate this impact over a 3 year period
- New Homes Bonus is removed no assumption has been made on its replacement
- Council Tax referendum levels remain at 2% and ASC Council Tax precept levels revert to 2% from 2023-24
- Inflation remains at 2% in the longer term

The MTFS over the period 2021/22 – 2024/25 includes saving assumptions of £16.8 million alongside investment provision of £5.7 million in support of Council Strategy priorities, post Covid pandemic responses and increases in capital financing to support the Capital Strategy. Over the period 2021/22 to 2023/24 the Council has approved a Capital Strategy and supporting programme of £122.9 million.

#### 11. The Future and COVID 19

The Council holds a variety of statutory and non-statutory receivables including Business Rates (also known as Non Domestic Rates), Council Tax, debtor balances, trade receivables, loans receivable and bank balances. Measures taken nationally to control the pandemic has resulted in significant economic losses (nationally) that have affected collection rates as businesses and individuals experience financial effects of the national lockdown pandemic response.

The uncertainty caused by the pandemic has also significantly increased volatility in markets, impacting on valuations on non-current operational and non-operational assets, but also in investment properties and assets held by pension funds. The impacts of this uncertainty is reflected within disclosure notes supporting the financial statements.

The economic impacts from the Covid pandemic are anticipated to create ongoing future economic challenges and uncertainty. To balance the budget there will be a continuing need for service transformation, efficiencies and other savings initiatives for the foreseeable future.

### Statement of Responsibilities

### The Council's Responsibilities

The Council is required to:

- Make arrangements for the proper administration of its financial affairs and to secure that one of its officers (the Executive Director for Resources) has responsibility for the administration of those affairs;
- Manage its affairs to secure economic, efficient and effective use of resources and safeguard its assets; and
- Approve the Financial Statements

### The Section 151 Officer's responsibilities

The Executive Director for Resources is responsible for the preparation of the Financial Statements in accordance with proper practices as set out in the CIPFA/LASAAC Code of Practice on Local Authority Accounting in the United Kingdom ('the Code').

In preparing the Financial Statements, the Executive Director for Resources has:

- selected suitable accounting policies and then applied them consistently;
- made judgements and estimates that were reasonable and prudent;
- complied with the Local Authority Code of Practice

The Executive Director for Resources has also:

- kept proper accounting records which were up to date;
- taken reasonable steps for the prevention and detection of fraud and other irregularities.

#### **Confirmation of Section 151 Officer**

I confirm that the Statement of Accounts presents a true and fair view of the financial position of the Council as at 31 March 2021 and its income and expenditure for the year then ended on that date.





Joseph Holmes
Executive Director for Resources,
s151 Officer

Date: 25 September 2023

# Independent auditor's report to the members of West Berkshire Council

### Report on the Audit of the Financial Statements

### Opinion on financial statements

We have audited the financial statements of West Berkshire Council (the 'Authority') for the year ended 31 March 2021, which comprise the Comprehensive Income and Expenditure Statement, Movement in Reserves Statement, the Balance Sheet, the Cash Flow Statement, the Collection Fund Statement, and notes to the financial statements, including a summary of significant accounting policies The financial reporting framework that has been applied in their preparation is applicable law and the CIPFA/LASAAC code of practice on local authority accounting in the United Kingdom 2020/21.

In our opinion, the financial statements:

- give a true and fair view of the financial position of the Authority as at 31 March 2021 and of the Authority's expenditure and income for the year then ended;
- have been properly prepared in accordance with the CIPFA/LASAAC code of practice on local authority

- accounting in the United Kingdom 2020/21; and
- have been prepared in accordance with the requirements of the Local Audit and Accountability Act 2014.

#### Basis for opinion

We conducted our audit in accordance with International Standards on Auditing (UK) (ISAs (UK)) and applicable law, as required by the Code of Audit Practice (2020) ("the Code of Audit Practice") approved by the Comptroller and Auditor General. Our responsibilities under those standards are further described in the 'Auditor's responsibilities for the audit of the financial statements' section of our report. We are independent of the group and the Authority in accordance with the ethical requirements that are relevant to our audit of the financial statements in the UK, including the FRC's Ethical Standard, and we have fulfilled our other ethical responsibilities in accordance with these requirements. We believe that the audit evidence we have obtained is sufficient and appropriate to provide a basis for our opinion.

### Conclusions relating to going concern

We are responsible for concluding on the appropriateness of the Executive Director for Resources' use of the going concern basis of accounting and, based on the audit evidence obtained, whether a material uncertainty exists related to events or conditions that may cast significant doubt on the Authority or group's ability to continue as a going concern. If we conclude that a material uncertainty exists, we are required to draw attention in our report to the related disclosures in the financial statements or, if such disclosures are inadequate, to modify the auditor's opinion. Our conclusions are based on the audit evidence obtained up to the date of our report. However, future events or conditions may cause the Authority or the group to cease to continue as a going concern.

In our evaluation of the Executive Director for Resources conclusions, and in accordance with the expectation set out within the CIPFA/LASAAC code of practice on local authority accounting in the United Kingdom 2020/21 that the Authority and group's financial statements shall be prepared on a going concern basis, we considered the inherent risks associated with the continuation of services provided by the group and the Authority. In doing so we had regard to the guidance provided in Practice Note 10 Audit of financial statements and regularity of public sector bodies in the United Kingdom (Revised 2020) on the application of ISA (UK) 570 Going Concern to public sector entities. We assessed the reasonableness of the basis of preparation used by the group

and Authority and the group and Authority's disclosures over the going concern period.

Based on the work we have performed, we have not identified any material uncertainties relating to events or conditions that, individually or collectively, may cast significant doubt on the Authority's or the group's ability to continue as a going concern for a period of at least twelve months from when the financial statements are authorised for issue.

In auditing the financial statements, we have concluded that the Executive Director for Resources use of the going concern basis of accounting in the preparation of the financial statements is appropriate.

The responsibilities of the Executive Director for Resources with respect to going concern are described in the 'Responsibilities of the Authority, the Executive Director for Resources and Those Charged with Governance for the financial statements' section of this report.

#### Other information

The Executive Director for Resources is responsible for the other information. The other information comprises the information included in the Financial Statements, other than the financial statements, and our auditor's report thereon. Our opinion on the financial statements does not cover the other information and, except to the extent

otherwise explicitly stated in our report, we do not express any form of assurance conclusion thereon.

In connection with our audit of the financial statements, our responsibility is to read the other information and, in doing so, consider whether the other information is materially inconsistent with the financial statements or our knowledge obtained in the audit or otherwise appears to be materially misstated. If we identify such material inconsistencies or apparent material misstatements, we are required to determine whether there is a material misstatement in the financial statements or a material misstatement of the other information. If, based on the work we have performed, we conclude that there is a material misstatement of the other information, we are required to report that fact.

We have nothing to report in this regard.

# Other information we are required to report on by exception under the Code of Audit Practice

Under the Code of Audit Practice published by the National Audit Office in April 2020 on behalf of the Comptroller and Auditor General (the Code of Audit Practice) we are required to consider whether the Annual Governance Statement does not comply with 'delivering good governance in Local Government Framework 2016 Edition' published by CIPFA and SOLACE or is misleading or inconsistent with the information of which we are aware from our audit. We are not required to consider whether the Annual Governance Statement addresses all risks and controls or that risks are satisfactorily addressed by internal controls.

We have nothing to report in this regard.

### Opinion on other matters required by the Code of Audit Practice

In our opinion, based on the work undertaken in the course of the audit of the financial statements and our knowledge of the Authority, the other information published together with the financial statements in the Financial Statements for the financial year for which the financial statements are prepared is consistent with the financial statements.

### Matters on which we are required to report by exception

Under the Code of Audit Practice, we are required to report to you if:

- we issue a report in the public interest under section 24 of the Local Audit and Accountability Act 2014 in the course of, or at the conclusion of the audit; or
- we make a written recommendation to the Authority under section 24 of the Local Audit and Accountability

- Act 2014 in the course of, or at the conclusion of the audit; or
- we make an application to the court for a declaration that an item of account is contrary to law under Section 28 of the Local Audit and Accountability Act 2014 in the course of, or at the conclusion of the audit; or;
- we issue an advisory notice under Section 29 of the Local Audit and Accountability Act 2014 in the course of, or at the conclusion of the audit; or
- we make an application for judicial review under Section 31 of the Local Audit and Accountability Act 2014, in the course of, or at the conclusion of the audit.

We have nothing to report in respect of the above matters.

# Responsibilities of the Authority, the Executive Director for Resources and Those Charged with Governance for the financial statements

As explained in the Statement of Responsibilities the Authority is required to make arrangements for the proper administration of its financial affairs and to secure that one of its officers has the responsibility for the administration of those affairs. In this authority, that officer is the Executive Director for Resources.

The Executive Director for Resources is responsible for the preparation of the Financial Statements, which includes the financial statements, in accordance with proper practices as set out in the CIPFA/LASAAC code of practice on local authority accounting in the United Kingdom 2020/21, for being satisfied that they give a true and fair view, and for such internal control as the Executive Director for Resource determines is necessary to enable the preparation of financial statements that are free from material misstatement, whether due to fraud or error.

In preparing the financial statements, the Executive Director for Resources is responsible for assessing the Authority's and the group's ability to continue as a going concern, disclosing, as applicable, matters related to going concern and using the going concern basis of accounting unless there is an intention by government that the services provided by the Authority and the group will no longer be provided.

The Governance Committee is Those Charged with Governance. Those Charged with Governance are responsible for overseeing the Authority's financial reporting process.

### Auditor's responsibilities for the audit of the financial statements

Our objectives are to obtain reasonable assurance about whether the financial statements as a whole are free from material misstatement, whether due to fraud or error, and to issue an auditor's report that includes our opinion. Reasonable assurance is a high level of assurance but is not a guarantee that an audit conducted in accordance with ISAs (UK) will always detect a material misstatement when it exists. Misstatements can arise from fraud or error and are considered material if. individually or in the aggregate, they could reasonably be expected to influence the economic decisions of users taken on the basis of these financial statements.

A further description of our responsibilities for the audit of the financial statements is located on the Financial Reporting Council's website at:

www.frc.org.uk/auditorsresponsibilities
This description forms part of our auditor's report.

# Explanation as to what extent the audit was considered capable of detecting irregularities, including fraud

Irregularities, including fraud, are instances of non-compliance with laws and regulations. We design procedures in line with our responsibilities, outlined above, to detect material misstatements in respect

of irregularities, including fraud. Owing to the inherent limitations of an audit, there is an unavoidable risk that material misstatements in the financial statements may not be detected, even though the audit is properly planned and performed in accordance with the ISAs (UK).

The extent to which our procedures are capable of detecting irregularities, including fraud is detailed below:

- We obtained an understanding of the legal and regulatory frameworks that are applicable to the group and Authority and determined that the most significant, which are directly relevant to specific assertions in the financial statements, are those related to the reporting frameworks (international accounting standards as interpreted and adapted by the CIPFA/LASAAC code of practice on local authority accounting in the United Kingdom 2020/21.
- We enquired of senior officers and the Governance committee, concerning the Authority's policies and procedures relating to:
  - the identification, evaluation and compliance with laws and regulations;
  - the detection and response to the risks of fraud; and
  - the establishment of internal

- controls to mitigate risks related to fraud or non-compliance with laws and regulations.
- We enquired of senior officers, internal audit and the Governance committee, whether they were aware of any instances of non-compliance with laws and regulations or whether they had any knowledge of actual, suspected or alleged fraud.
- We assessed the susceptibility of the Authority and group's financial statements to material misstatement, including how fraud might occur, by evaluating officers' incentives and opportunities for manipulation of the financial statements. This included the evaluation of the risk of management override of controls. We determined that the principal risks were in relation to journals, accounting estimates and critical judgements made by management.
- Our audit procedures involved:
  - evaluation of the design effectiveness of controls that the Executive Director for Resources has in place to prevent and detect fraud;
  - journal entry testing, with a focus on management override of controls;
  - challenging assumptions and judgements made by

- management in its significant accounting estimates in respect of land and buildings, investment property, Grant recognition, receipts in advance and defined benefit pensions liability valuations;
- assessing the extent of compliance with the relevant laws and regulations as part of our procedures on the related financial statement item.
- These audit procedures were designed to provide reasonable assurance that the financial statements were free from fraud or error. The risk of not detecting a material misstatement due to fraud is higher than the risk of not detecting one resulting from error and detecting irregularities that result from fraud is inherently more difficult than detecting those that result from error, as fraud may involve collusion, deliberate concealment, forgery or intentional misrepresentations. Also, the further removed non-compliance with laws and regulations is from events and transactions reflected in the financial statements, the less likely we would become aware of it.
- The team communications in respect of potential non-compliance with relevant laws and regulations, including the potential for fraud in

revenue and expenditure recognition, and the significant accounting estimates related to land and buildings, investment property, grants recognition, receipts in advance and defined benefit pensions liability valuations.

- Assessment of the appropriateness of the collective competence and capabilities of the group and Authority's engagement team included consideration of the engagement team's:
  - understanding of, and practical experience with audit engagements of a similar nature and complexity through appropriate training and participation
  - knowledge of the local government sector
  - understanding of the legal and regulatory requirements specific to the Authority and group including:
  - the provisions of the applicable legislation
  - guidance issued by CIPFA, LASAAC and SOLACE
  - the applicable statutory provisions.
- In assessing the potential risks of material misstatement, we obtained

an understanding of:

- the Authority's operations, including the nature of its income and expenditure and its services and of its objectives and strategies to understand the classes of transactions, account balances, expected financial statement disclosures and business risks that may result in risks of material misstatement.
- The Authority's control environment, including the policies and procedures implemented by the Authority to ensure compliance with the requirements of the financial reporting framework.

Report on other legal and regulatory requirements – the Authority's arrangements for securing economy, efficiency and effectiveness in its use of resources

Matter on which we are required to report by exception – the Authority's arrangements for securing economy, efficiency and effectiveness in its use of resources

Under the Code of Audit Practice, we are required to report to you if, in our opinion, we have not been able to satisfy ourselves that the Authority has made proper

arrangements for securing economy, efficiency and effectiveness in its use of resources for the year ended 31 March 2021.

We have nothing to report in respect of the above matter.

#### Responsibilities of the Authority

The Authority is responsible for putting in place proper arrangements for securing economy, efficiency and effectiveness in its use of resources, to ensure proper stewardship and governance, and to review regularly the adequacy and effectiveness of these arrangements.

Auditor's responsibilities for the review of the Authority's arrangements for securing economy, efficiency and effectiveness in its use of resources

We are required under Section 20(1)(c) of the Local Audit and Accountability Act 2014 to be satisfied that the Authority has made proper arrangements for securing economy, efficiency and effectiveness in its use of resources. We are not required to consider, nor have we considered, whether all aspects of the Authority's arrangements for securing economy, efficiency and effectiveness in its use of resources are operating effectively.

We undertake our review in accordance with the Code of Audit Practice, having

regard to the guidance issued by the Comptroller and Auditor General in April 2021. This guidance sets out the arrangements that fall within the scope of 'proper arrangements'. When reporting on these arrangements, the Code of Audit Practice requires auditors to structure their commentary on arrangements under three specified reporting criteria:

- Financial sustainability: how the Authority plans and manages its resources to ensure it can continue to deliver its services;
- Governance: how the Authority ensures that it makes informed decisions and properly manages its risks; and
- Improving economy, efficiency and effectiveness: how the Authority uses information about its costs and performance to improve the way it manages and delivers its services.

We document our understanding of the arrangements the Authority has in place for each of these three specified reporting criteria, gathering sufficient evidence to support our risk assessment and commentary in our Auditor's Annual Report. In undertaking our work, we consider whether there is evidence to suggest that there are significant weaknesses in

arrangements.

### Report on other legal and regulatory requirements – Audit certificate

We certify that we have completed the audit of West Berkshire Council for the year ended 31 March 2021 in accordance with the requirements of the Local Audit and Accountability Act 2014 and the Code of Audit Practice.

#### Use of our report

This report is made solely to the members of the Authority, as a body, in accordance with Part 5 of the Local Audit and Accountability Act 2014 and as set out in paragraph 43 of the Statement of Responsibilities of Auditors and Audited Bodies published by Public Sector Audit Appointments Limited. Grant Thornton UK LLP.

Our audit work has been undertaken so that we might state to the Authority's members those matters we are required to state to them in an auditor's report and for no other purpose. To the fullest extent permitted by law, we do not accept or assume responsibility to anyone other than the Authority and the Authority's members as a body, for our audit work, for this report, or for the opinions we have formed.

Signature: Paul Dossett

Name Paul Dossett, Key Audit Partner

for and on behalf of Grant Thornton UK LLP, Local Auditor London

Date: 26 September 2023



# Comprehensive Income and Expenditure Statement:

This Statement shows the accounting cost in the year of providing services in accordance with generally accepted accounting practices, rather than the amount to be funded from taxation (or

rents). Authorities raise taxation (and rents) to cover expenditure in accordance with statutory requirements; this may differ from the accounting cost. The taxation position is shown in both the Expenditure and Funding Analysis and the Movement in Reserves Statement.

201	9/20 Restated**				2	020/21	
Expenditure	Income	Net Expenditure	Comprehensive Income and Expenditure Statement		Expenditure	Income	Net Expenditure
£000	£000	£000		Note	£000	£000	£000
216,330	(129,569)	86,761	People Directorate	7	233,988	(157,292)	76,696
65,922	(21,022)	44,900	Place Directorate	7	57,591	(16,506)	41,085
59,127	(47,482)	11,645	Resources Directorate	7	72,163	(42,579)	29,584
1,241	(105)	1,136	Chief Executive	7	1,133	(820)	313
342,620	(198,178)	144,442	Cost of services		364,875	(217,197)	147,678
7,924	0	7,924	Other operating expenditure	10	9,273	0	9,273
33,579	(16,698)	16,881	Financing and investment income and expenditure	11	15,084	(3,821)	11,263
42,406	(201,849)	(159,443)	Taxation and non-specific grant income and expenditure	12	25,378	(203,837)	(178,459)
426,529	(416,725)	9,804	(Surplus)/deficit on the provision of services	13	414,610	(424,855)	(10,245)
53,468	(72,238)	(18.770)	Surplus on the revaluation of property, plant and equipment assets	24.1	1,734	(3,245)	(1,511
0	(38,542)	· · · · · · · · · · · · · · · · · · ·	Remeasurement of the net defined benefit liability	24.5	113,125	0,240)	113,125
53,468	(110,780)	, , ,	Other Comprehensive Income and Expenditure	24.3	114,859	(3,245)	111,614
479,997	(527,505)		Total Comprehensive Income and Expenditure		529,469	(428,100)	101,369

<sup>\*\*</sup>For further details, please refer to Note 41 - Prior Period Adjustments

## Movement in Reserves Statement:

The Movement in Reserves Statement shows the movement from the start of the year to the end on different reserves held by the Authority, analysed into 'Usable Reserves' (i.e. those that can be applied to fund expenditure or reduce local taxation) and other 'Unusable Reserves'. This Statement shows how the in-year movements of the Authority's reserves are broken down between gains and losses incurred in accordance with generally

accepted accounting practices and the statutory adjustments required to return to the amounts chargeable to council tax (or rents) for the year. The net increase/ decrease line shows the statutory General Fund Balance movements in the year following those adjustments.

Movement in Reserves Statement	Note	General Fund	Earmarked General Fund Reserves	Schools Reserves	General Fund Total	Capital Receipts Reserve	Capital Grants Unapplied Account	Total Usable Reserves	Total Unusable Reserves	Total Council Reserves
		£'000	£'000	£'000	£'000	£'000	£'000	£'000	£'000	£'000
2020/21										
Balance at 1 April 2020 brought forward Reclassifications		8,029	23,334	5,409 (100)	36,772 0	5,453 0	27,822	70,047 0	18,532 0	88,579 0
Movement in reserves during 2020/21		<u> </u>	100	(100)				U	0	
Surplus on the provision of services	13	10,245	0	0	10,245	0	0	10,245	0	10,245
Other Comprehensive Income and Expenditure		0	0	0	0	0	0	0	(111,614)	(111,614)
Total Comprehensive Income and Expenditure		10,245	0	0	10,245	0	0	10,245	(111,614)	(101,369)
Adjustments between Accounting Basis and Funding Basis under Regulations	8	11,635	0	0	11,635	1,073	5,902	18,610	(18,610)	0
Movement during 2020/21		21,880	0	0	21,880	1,073	5,902	28,855	(130,224)	(101,369)
Transfers to Earmarked Reserves	9	(17,792)	15,081	2,711	0	0	0	0	0	0
Balance at 31 March 2021 carried forward		12,117	38,515	8,020	58,652	6,526	33,724	98,902	(111,692)	(12,790)
2019/20 Restated**										
Balance at 1 April 2019 brought forward		8,221	16,400	5,334	29,955	745	33,033	63,733	(22,662)	41,071
Other adjustments to General Fund		(70)	0	0	(70)	0	0	(70)	70	0
Movement in reserves during 2019/20										
Deficit on the provision of services	13	(9,804)	0	0	(9,804)	0	0	(9,804)	0	(9,804)
Other Comprehensive Income and Expenditure		0	0	0	0	0	0	0	57,312	57,312
Total Comprehensive Income and Expenditure		(9,804)	0	0	(9,804)	0	0	(9,804)	57,312	47,508
Adjustments between Accounting Basis and Funding Basis under Regulations	8	16,691	0	0	16,691	4,708	(5,211)	16,188	(16,188)	0
Movement during 2019/20		6,887	0	0	6,887	4,708	(5,211)	6,384	41,124	47,508
Transfers to Earmarked Reserves	9	(7,009)	6,934	75 5 400	26.772	0 E 453	0		49.533	0
Balance at 31 March 2020 carried forward		8,029	23,334	5,409	36,772	5,453	27,822	70,047	18,532	88,579

<sup>\*\*</sup> For further details, please refer to Note 41 - Prior Period Adjustments

### **Balance Sheet:**

The Balance Sheet shows the value at the Balance Sheet date of the assets and liabilities recognised by the Authority. The net assets of the Authority (assets less liabilities) are matched by the reserves held by the Authority. Reserves are reported in two categories. The first category is usable reserves i.e. those reserves that the Authority may use to provide services subject to the need to maintain a prudent level of reserves and any statutory limitations on their use (for example the capital receipts reserve may only be used to fund capital expenditure or repay debt). The second category of reserves is unusable reserves, amounts that the Authority is unable to use to fund service delivery. This category includes reserves that hold realised gains and losses (the Revaluation Reserve, for example), where amounts would only become available to provide services if the assets are sold: and reserves that hold timing differences shown in the Movement in Reserves Statement line 'Adjustments between Accounting Basis and Funding Basis under Regulations'.



I certify that the Accounts present a true and fair view of the financial position of the Authority and of its income and expenditure for the year ended 31 March 2021.

#### Joseph Holmes

Executive Director for Resources, s151 Officer



1 April 2019	31 March 2020		Notes	31 March
Restated**	Restated**		140103	2021
£'000	£'000			£'000
		Non-current:		
328,441		Property, plant and equipment	14	349,057
166,135	1/8,514	Infrastructure Assets	14.1	188,461
75,950	66,570	Investment properties	16	66,315
0	1,013	Intangible assets	17	1,374
1,712	0	Assets held for sale		0
83		Long-term debtors	18	50
572,321	593,858	Long-term assets		605,257
		Current:		
0	1 822	Assets held for sale		3,458
26,000	,-	Short-term investments	18	14,000
_			.0	,
5 29.871		Inventories Short-term debtors	19	59.595
8,314	-,	Cash and cash equivalents	20	21,080
64,190		Current assets	20	98,141
04,100	01,000	ourion assets		30,141
		Liabilities:		
(14,872)	(10,614)	Short-term borrowings	18	(6,388)
(34,949)	(37,445)	Short-term creditors	21	(65,816)
(1,566)	(3,094)	Provisions	22	(2,444)
(2,610)	(934)	Grant receipts in advance - revenue	33.2	(5,651)
(16,788)		Grant receipts in advance - capital	33.2	(5,178)
(70,785)	(58,231)	Current liabilities		(85,477)
		Long-term:		
(12,971)	(12.249)	Long-term creditors	18	(11,483)
(194)		Provisions	22	(9)
(194,746)	(196,470)	Long-term borrowings	18	(191,848)
(316,509)	(293,143)	Other long-term liabilities	38.1	(420,381)
(236)	(6,949)	Grant receipts in advance - capital	33.2	(6,990)
(524,656)	(508,886)	Long-term liabilities		(630,711)
41,070	88,579	Net (liabilities)/assets		(12,790)
,	22,310			( .=,. 00)
(63,733)	(70,047)	Usable reserves	23	(98,902)
22,662	(18,532)	Unusable reserves	24	111,692
(41,071)	(88,579)	Total reserves		12,790

<sup>\*\*</sup> For further details, please refer to Note 41 - Prior Period Adjustments

### Cash Flow Statement:

The Cash Flow Statement shows the change in cash and cash equivalents of the Authority during the reporting period. The Statement shows how the Authority generates and uses cash and cash equivalents by classifying cash flows as operating, investing and financing activities. The amount of net cash flows arising from operating activities is a key indicator of the extent to which the operations of the Authority are funded by way of taxation and grant income or from the recipients of services provided by the Authority. Investing activities represent the extent to which cash outflows have been made for resources which intended to contribute to future service delivery. Cash flows arising from financing activities are useful in predicting claims on future cash flows by providers of capital (i.e. borrowing) to the Authority.

2019/20			2020/21
Restated**	Cash Flow Statement	Notes	
£'000			£'000
(9,804)	Net surplus/(deficit) on the provision of services	13	10,245
	Adjustments to net surplus/(deficit) on the provision		
33,094	of services for non - cash movements	25	28,030
23,290	Net cash flows from operating activities		38,275
(16,826)	Investing activities	26	(23,523)
1,120	Financing activities	27	(9,570)
7,584	Net increase in cash and cash equivalents		5,182
	Cash and cash equivalents at the beginning of the		
8,314	reporting period		15,898
	Cash and cash equivalents at the end of the		
15,898	reporting period	20	21,080

<sup>\*\*</sup> For further details, please refer to Note 41 - Prior Period Adjustments



### **Note 1: Accounting Policies**

### 1. General Principles

The Accounts and Audit Regulations 2015 (SI 2015 No 234) require the Council to prepare a Statement of Accounts for each financial year in accordance with proper accounting practices. For 2020/21, these proper accounting practices principally comprise:

- The Code of Practice on Local Authority Accounting in the United Kingdom 2020/21 (the Code);
- The Service Reporting Code of Practice 2020/21 (SeRCoP);
- The Local Authorities (Capital Finance and Accounting)(England) Regulations 2003 (SI 2003 No 3146, as amended).

The Statement of Accounts has been prepared using the going concern and accruals bases. The accounting convention adopted in the Statement of Accounts is principally historical cost, modified by the revaluation of certain categories of non-current assets and financial instruments.

Asset class	Accounting basis in the CIES
Property, plant and equipment - dwellings	Existing Use Value (EUV) - social housing
Property, plant and equipment - other land and buildings	Current value, comprising EUV. Where prices for comparable properties are available in an active market, properties are valued at market value taking into account the existing use. Where no market exists or the property is specialised, the current value is measured at depreciated replacement cost
Property, plant and equipment - surplus assets	Fair value
Investment properties	Fair value
Intangible assets	Amortised historical cost
Financial instruments	Fair value
Pension assets	Fair value
Pension liabilities	Measured on an actuarial basis (see Note 38.1)

### 2. Going Concern Concept

The Local Authority's financial statements shall be prepared on a going concern basis; that is, the accounts are prepared on the assumption that the functions of the Authority will continue in operational existence for the foreseeable future. Transfers of services under combinations of public sector bodies (such as local government reorganisation) do not negate the presumption of going concern.

### 3. Accruals of Income and Expenditure

Activity is accounted for in the year that it takes place rather than when cash payments are made or received. In particular:

- Revenue from the sale of goods or services is recognised in accordance with the terms and conditions of the contract;
- Supplies are recorded as expenditure when they are consumed – where there is a gap between the date supplies are received and their consumption, these amounts are carried as inventory in the Balance Sheet;
- Expenses in relation to services received (including services provided by employees) are

- recorded as expenditure when the services are received rather than when payments are made;
- Interest receivable on investments and payable on borrowings is accounted for on the basis of the effective interest rate for the relevant financial instrument rather than the cash flows fixed or determined by the contract;
- Where revenue and expenditure have been recognised but cash has not been received or paid, a debtor or creditor for the relevant amount is recorded in the Balance Sheet. Where debts may not be settled, the balance of debtors is written down and a charge made to revenue for the income that might not be collected;
- Accruals are recognised where the value exceeds £5k;
- The Council recognises revenue from contracts with service recipients when it satisfies a performance obligation by transferring promised goods or services to a recipient, measured as the amount of the overall transaction price allocated to that obligation. A key income stream for the Council is Adult Social Care client income, in the region of 34% of total budgeted income for 2020/21. The associated accounting

treatment has been reviewed.
Other income amounts received by the Council include government grants and contributions, Council Tax and Business Rates and these sums fall outside the scope of this assessment.

### 4. Cash and Cash Equivalents

Cash is represented by cash in hand and deposits with financial institutions repayable on notice of not more than 24 hours without material penalty. Cash equivalents are highly liquid investments that mature in no more than three days or less and that are readily convertible to known amounts of cash with low risk of change in value.

# 5. Prior period adjustments, changes in accounting policies, estimates and errors

Prior period adjustments may occur as a result of a change in accounting policy or to correct a material error. Changes are accounted for retrospectively. Five prior period adjustments have been reflected in 2020/21; with none arising as a result of changes in accounting policies. Three journal adjustments have an impact upon the Council's Balance Sheet. These concern Section 106 contributions, assets held for sale and short-term investments/ cash and cash equivalents. The fourth

journal affects the Comprehensive Income and Expenditure Statement only. These adjustments are detailed in Note 41. A fifth adjustment does not affect the Balance Sheet or Comprehensive Income and Expenditure Statement, and is itemised in Note 36. The Council has not adopted any new accounting standards or amendments that significantly impact the Council's overall financial position.

### 6. Charges to Revenue for Non-Current Assets

Services, support services and trading accounts are debited with the following amounts to record the cost of holding capital assets during the year:

- Depreciation attributable to the assets used by the relevant service;
- Revaluation and impairment losses on assets used by the service where there are no accumulated gains in the Revaluation Reserve against which the losses can be written off:
- Amortisation of intangible capital assets attributable to the service.

The Council is not required to raise Council Tax to fund depreciation, revaluation and impairment losses or amortisation. However, it is required to make an annual provision from revenue to contribute towards the reduction in its overall

borrowing requirement equal to a prudent amount determined by the Authority in accordance with statutory guidance. See Accounting Policy 21.5 - Minimum Revenue Provision (MRP).

Depreciation, revaluation and impairment losses and amortisation (not charged through the Revaluation Reserve) are adjusted by way of a transaction in the Capital Adjustment Account via the Movement in Reserves Statement.

### 7. Events after the Balance Sheet date

Events after the Balance Sheet date are those events, both favourable and unfavourable, that occur between the end of the reporting period and 30 November 2022 (the date when this Statement of Accounts has been authorised for issue). Two types of events can be identified:

- Those that provide evidence of conditions that existed at the end of the reporting period – the Statement of Accounts is adjusted to reflect such events; and
- Those that are indicative of conditions that arose after the reporting period – the Statement of Accounts is not adjusted to reflect such events, but where a category of events would have a material effect

or impact, disclosure is made in the Notes of the nature of these events and their estimated financial effect.

Events taking place after the date of authorisation for issue are not reflected in the Statement of Accounts.

### 8. Interests in companies and other entities

Where the Council has material interests in subsidiary and associate companies, these will be consolidated into Group Accounts on a line-by-line basis for subsidiaries, and the equity method for associates, once accounting policies have been aligned with the Council where appropriate, and any intra-group transactions have been eliminated. For 2020/21, the Council holds no such interests, and therefore no Group Accounts have been prepared.

### 9. Investment Properties

Investment properties are properties that are held solely to earn rental income and/ or for capital appreciation. Investment properties are measured initially at cost and subsequently at fair value. Investment properties are not depreciated, with gains and losses on revaluation being posted to the Financing and Investment Income and Expenditure line in the Comprehensive Income and Expenditure Statement. The line is also credited/debited with gains/ losses on the disposal of properties, measured as the difference between the carrying amount and sale proceeds. Accounting regulations do not permit unrealised gains and losses to impact the General Fund. Therefore, such gains and losses are reversed out of the General Fund (via the Movement in Reserves Statement) and posted to the Capital Adjustment Account.

### 10. Overheads

The costs of overheads and support services are managed separately, and therefore these service segments are reported separately and in accordance with the Council's arrangements for accountability and financial performance.

## 11. Revenue Expenditure funded by Capital under Statute

Legislation requires defined items of revenue expenditure charged to services within the Comprehensive Income and Expenditure Statement to be treated as capital expenditure. All such expenditure is transferred from the General Fund Total via the Movement in Reserves Statement to the Capital Adjustment Account and is included in the Capital Expenditure Financing disclosure within Note 35.

### 12. Grants and Contributions

Whether paid on account, by instalments or in arrears, government grants and third party contributions and donations are recognised as due to the Council when there is reasonable assurance that:

- The Council will comply with any conditions attached to the payments; and
- The grants or contributions will be received.

Amounts recognised as due to the Council are not credited to the Comprehensive Income and Expenditure Statement until the Council has satisfied any conditions attached to the grant or contribution that would require repayment if not met.

The grant or contribution is credited to the relevant service line (attributable revenue grants and contributions) or Taxation and Non-specific Grant Income and Expenditure (non-ring-fenced revenue grants and all capital grants) in the Comprehensive Income and Expenditure Statement.

### 13. Community Infrastructure Levy

The Authority has elected to charge a Community Infrastructure Levy (CIL). The levy will be charged on new builds with appropriate planning consent. The Authority charges for and collects the levy, and this is a planning charge. The levy income will be used to fund a number of infrastructure projects to support the commencement date of the development of the area. The receipt of CIL is limited by regulations. It is therefore recognised at the commencement date of development in the Comprehensive Income and Expenditure Statement in accordance with the core accounting policy for Grants and Contributions detailed above.

# 14. Business Improvement Districts (BID)

A Business Improvement District (BID) scheme applies to a defined area in Newbury Town Centre. The BID is managed and operated by Newbury Business Improvement District Community Interest Company. The scheme is funded by a BID levy paid by non-domestic ratepayers. The Authority acts as principal under the scheme and accounts for income and expenditure, including contributions to the BID project, within the relevant service lines in the Comprehensive Income and Expenditure Statement.

#### 15. Reserves

The Council sets aside specific amounts as reserves for future policy purposes or to cover contingencies. Earmarked reserves are identified within the General Fund Total in the Movement in Reserves Statement. Where expenditure has been incurred which is to be financed from an earmarked reserve, the expenditure is charged to the relevant service area within the surplus or deficit on the provision of services in the Comprehensive Income and Expenditure Statement. An amount is then transferred from the earmarked reserve to the General Fund Total via an entry in the Movement in Reserves Statement.

#### 16. Schools

Local authority-maintained schools are considered to be under the control of the Council. Consequently, the income, expenditure, assets and liabilities of maintained schools are accounted for within the Statement of Accounts. Other types of school, such as academies and free schools, are outside of the Council's control, and are therefore not included in this Statement of Accounts.

### 17. Value Added Tax

Income and expenditure excludes any amounts related to VAT, as all VAT collected is payable to HM Revenue and Customs (HMRC) and all VAT paid is recoverable.

### 18. Joint Operations

Jointly-controlled operations are where the parties involved have joint control of an arrangement and have rights to the asset and obligation activities undertaken in conjunction with other operators. These activities often involve the utilisation of the assets and resources of the operators rather than the establishment of a separate entity. The Council recognises on its Balance Sheet the assets that it controls and the liabilities that it incurs, and debits and credits the Comprehensive Income and Expenditure Statement with the expenditure incurred and the share of income earned from the activity of the operation.

Jointly-controlled assets are items of property, plant or equipment that are jointly controlled by the Council and other joint operators, with the assets being used to obtain benefit for the joint operators. The joint venture does not involve the establishment of a separate entity. The Council accounts for only its share of the jointly controlled assets, the liabilities and expenses that it incurs on its own behalf or jointly with others in respect of its interest in the joint venture and income that it earns from the venture.

### 19. Provisions, Contingent Assets and Liabilities

#### **Provisions**

Provisions are charged as an expense to the appropriate service line in the Comprehensive Income and Expenditure Statement where an event has taken place that gives the Council a legal or constructive obligation that in all likelihood requires settlement by a transfer of economic benefits or service potential, and a reliable estimate can be made of the amount of the obligation. Provisions are charged as the best estimate at the Balance Sheet date of the expenditure required to settle the obligation, taking into account relevant risks and uncertainties.

### **Contingent Assets**

A contingent asset arises where an event has taken place that gives the Council a possible asset whose existence will only be confirmed by the occurrence or otherwise of uncertain future events not wholly within the control of the Council. Contingent assets are not recognised in the Balance Sheet but are disclosed in a Note to the Accounts where it is probable that there will be an inflow of economic benefit or service potential.

### **Contingent Liabilities**

A contingent liability arises where an event has taken place that gives the Council a possible obligation whose existence will only be confirmed by the occurrence or otherwise of uncertain future events not wholly within the control of the Council.

Contingent liabilities are not recognised in the Balance Sheet but disclosed in a Note to the Accounts.

### 20. Revenue Recognition

The Council's various income streams have been assessed and classified in accordance with the Code and revenue has been recognised accordingly. Specific consideration has been given to:

- Implied or stated contractual terms for exchange transactions;
- Obligating events and/or conditions attached to non-exchange transactions, where a party receives something of value without directly giving value in exchange;
- Significance of the income stream to the Council.

### 21. Property, Plant and Equipment

#### Recognition

Expenditure on the acquisition, creation or enhancement of Property, Plant and Equipment is capitalised on an accruals basis, provided that it is probable that the future economic benefit or service potential associated with the item will flow to the Council and the cost of the item can be measured reliably. Expenditure that maintains but does not add to an asset's potential to deliver future economic benefits or service potential (such as repairs and maintenance) is charged as an expense when it is incurred.

Property, plant and equipment is recognised where the initial cost or value exceeds £5,000.

#### Measurement

Assets are initially measured at cost, comprising:

- the purchase price;
- any costs attributable to bringing the asset to the location and condition necessary for it to be capable of operating in the manner intended by management;
- the cost of dismantling and removing the item and restoring the site on which it is located.

Infrastructure, community assets, assets under construction and vehicles, plant and equipment are then carried in the Balance Sheet at depreciated historical cost.

Other categories of Property, Plant and Equipment are subsequently re-measured at existing use or fair value. Assets are revalued sufficiently regularly to ensure that their carrying amount is not materially different from their current value at the year-end, but as a minimum every five years. The Council engages external valuation specialists to determine updated asset valuations.

#### Revaluation

Increases in valuations are matched by credits to the Revaluation Reserve to recognise unrealised gains. Where decreases in value are identified, they are accounted for as follows:

- Where there is a balance of revaluation gains for the asset in the Revaluation Reserve, the carrying amount of the asset is written down against that balance (up to the amount of the accumulated gains);
- Where there is no balance in the Revaluation Reserve or an insufficient balance, the carrying amount of the asset is written down against the relevant service line(s) in the Comprehensive Income and Expenditure Statement.

The Revaluation Reserve contains revaluation gains recognised since 1 April 2007 only, the date of its formal implementation. Gains arising before that date have been consolidated into the Capital Adjustment Account.

### 21.1 Impairment

Assets are assessed at each year-end to determine whether there is an indication of impairment. Where indications exist and possible differences are estimated to be material, the recoverable amount of the asset is estimated and, where this is less than the carrying amount of the asset, an impairment loss is recognised for the shortfall. Where impairment losses are identified, these are accounted for in the same way as revaluation losses.

### 21.2 Depreciation

Depreciation is provided for on all Property, Plant and Equipment assets by the systematic allocation of their depreciable amounts over their useful lives. An exception is made for assets without a determinable finite useful life (eg freehold land and certain community assets) and assets that are not yet available for use, such as assets under construction.

Depreciation is calculated on the following bases:

- Buildings reducing balance over the useful life of the property as estimated by a qualified valuer;
- Vehicles, plant, furniture and equipment – reducing balance over the life of the asset, usually 10 years;
- Infrastructure reducing balance

- over the life of the asset, usually 10 to 40 years;
- IT assets straight-line allocation over the useful life of the asset, usually five years.

Where an asset is material and has major components whose cost is significant to the total cost of the asset and have markedly different useful lives, such components are depreciated separately.

Revaluation gains are also depreciated, with an amount equal to the difference between current value depreciation charged on assets and the depreciation that would have been chargeable based on their historical cost being transferred each year from the Revaluation Reserve to the Capital Adjustment Account.

### 21.3 Disposals

When an asset is disposed of or decommissioned, the carrying amount of the asset is de-recognised in the Balance Sheet. This amount, net of any receipts from disposal, is accounted for as a gain or loss on disposal and taken to the Other Operating Expenditure line in the Comprehensive Income and Expenditure Statement. Any revaluation gains previously accounted for in the Revaluation Reserve are transferred to the Capital Adjustment Account.

Any disposal receipts in excess of £10,000 are categorised as capital receipts and must be credited to the Capital Receipts Reserve.

The written-off value of disposals is not a charge against Council Tax but is subject to separate arrangements for capital financing. Amounts reflected in the Comprehensive Income and Expenditure Statement are appropriated to the Capital Adjustment Account via the Movement in Reserves Statement.

### 21.4 Asset Reclassification

The Council adheres to CIPFA and RICS guidance on the classification of properties. Where a property has had a change of use, the Council will reflect this in the Accounts. Movements between asset classes are usually between Property, Plant and Equipment and Investment Properties. Upon reclassification, assets are subsequently valued in line with the relevant class of asset. In certain cases a property may be used for a combination of investment and operational purposes. In these instances, the Council will split the valuation of the property between Property, Plant and Equipment and Investment Properties, and reflect this in the Accounts.

### 21.5 Minimum Revenue Provision (MRP)

The Council is not required to use Council Tax to fund depreciation, revaluation and impairment losses or amortisation of non-current assets. However, it is required to make an annual contribution from revenue towards a provision for the reduction in its overall borrowing requirement equal to either an amount calculated on a prudent basis or as determined by the Council in accordance with the established MRP policy.

### 21.6 Componentisation

The Code requires that each part of an item of Property, Plant and Equipment with a cost that is significant in relation to the total cost of the item is depreciated separately. Within the Council's asset portfolio there are a number of asset classes where componentisation will not be considered, including:

- Equipment as this is considered immaterial: and
- Asset classes which are not depreciated – such as land, investment properties, heritage assets, community assets, surplus assets and assets held for sale.

The remaining assets, which are housed within the operational portfolio, are often of a specialised nature such as schools

and leisure centres. The Council requests that the valuer provides component information for each individual asset. This is subsequently reviewed to determine whether or not the inclusion of a component value will have a material impact upon depreciation. For 2020/21, a componentisation de minimis of £3million has been implemented. The change in policy will be only be applied to each asset as it falls due to be revalued. Any asset (including acquisitions) that has had capital expenditure added to it during the financial year will also be considered.

Where individual assets fall below the de minimis threshold, but are collectively above this level, these assets should be assessed for componentisation where generally treated together elsewhere.

### 22. Heritage Assets

These assets have historical, artistic or scientific importance and are held primarily for their contribution to art and culture. Heritage assets are deemed to have infinite lives and are not subject to depreciation, but the carrying amounts are reviewed where there is evidence of impairment such as physical damage. Any impairment is recognised and measured in accordance with the Council's general accounting policy on impairment.

### 23. Intangible Assets

An intangible asset is an identifiable non-monetary asset without physical substance. It must be controlled by the Council as a result of past events, and future economic benefit or service potential must be expected to flow from the intangible asset to the Council. The most common class of intangible asset in local authorities is computer software. If an item does not meet the definition of an intangible asset (identifiability, control and future economic benefits), expenditure to acquire it or generate it internally is recognised as an expense when incurred.

Upon recognition, an intangible asset is measured at cost. Expenditure incurred on an intangible asset after it has been recognised will normally be charged to the surplus or deficit on the provision of services as incurred. Only rarely will subsequent expenditure meet the recognition criteria in the Code. Where this occurs, the expenditure is recognised in the carrying amount of the intangible asset.

The Council applies amortisation to intangible assets with finite useful lives on a reducing balance basis over the useful life of the asset, and from the point at which the asset is available for use.

Assets with indefinite useful lives are not amortised but are tested for impairment annually, and whenever there is an

indication that the asset may be impaired. The useful life of the asset shall be reviewed annually thereafter.

#### 24. Leases

Rentals paid by the Council under operating leases are charged to the Comprehensive Income and Expenditure Statement as an expense of the services benefitting from use of the leased asset. Charges are accounted for on a straight-line basis over the life of the lease, even if this does not match the pattern of payments.

Where the Council grants an operating lease over a property or a Property, Plant and Equipment asset, the item is retained in the Balance Sheet. Rental income is credited to the Other Operating Expenditure line in the Comprehensive Income and Expenditure Statement. Credits are made on a straight-line basis over the life of the lease, even if this does not match the pattern of payments made.

# 25. Private Finance Initiatives (PFI) and similar contracts

PFI and similar contracts are agreements to receive services, where the responsibility for making available the Property, Plant and Equipment needed to provide the services, passes to the PFI contractor. As the Authority is deemed to control the services that are provided under such PFI schemes,

and as ownership of the Property, Plant and Equipment will pass to the Authority at the end of the contracts for no additional charge, the Authority carries the assets used under the contracts on the Balance Sheet within Property, Plant and Equipment. The original recognition of these assets at fair value (based upon the cost to purchase the Property, Plant and Equipment) was balanced by the recognition of a liability for amounts due to the scheme operator to pay for the capital investment. The Authority has one PFI contract, and this is with Veolia ES West Berkshire Limited.

Non-current assets recognised in the Balance Sheet are revalued and depreciated in the same way as Property, Plant and Equipment assets owned by the Authority.

The annual amounts payable to PFI scheme operators are analysed into five elements:

- fair value of the services received during the year – debited to the relevant service line in the Comprehensive Income and Expenditure Statement;
- **finance cost** an interest charge of 6.1% on the outstanding Balance Sheet liability, debited to the Financing and Investment Income and Expenditure line in the Comprehensive Income and Expenditure Statement;

- contingent rent increases in the amount to be paid for the property arising during the contract, debited to the Financing and Investment Income and Expenditure line in the Comprehensive Income and Expenditure Statement;
- payment towards liability applied to write down the Balance Sheet liability owed to the PFI operator (the profile of write-downs is calculated using the same principles as for a finance lease);
- **lifecycle replacement costs** a proportion of the amount payable is posted to the Balance Sheet as a prepayment and subsequently recognised as an addition within Property, Plant and Equipment when the relevant works are eventually undertaken. This accounting is in accordance with the Code's adaption of IFRIC 12 Service Concession Arrangements.

#### 26. Financial Instruments

Financial instruments are recognised within the Balance Sheet when the Council becomes a party to their contractual provisions. These instruments are initially measured at fair value.

#### **Financial Liabilities**

Financial liabilities are subsequently measured at amortised cost. This means that the amount presented in the Balance Sheet is the outstanding principal sum repayable plus accrued interest. Annual charges to the Financing and Investment Income and Expenditure line in the Comprehensive Income and Expenditure Statement are based upon the carrying amount of the liability multiplied by the effective rate of interest for the instrument.

#### **Financial Assets**

Financial assets are subsequently measured in one of two ways:

- Amortised cost assets whose contractual terms are basic lending arrangements in that these assets give rise on specified dates to cash flows that are solely payments of principal or interest on the principal amount outstanding which the Council holds under a business model whose objective is to collect those cash flows:
- Fair value all other financial assets.

Amortised cost assets are measured in the Balance Sheet at the outstanding principal repayable plus accrued interest. Annual credits to the Financing and Investment Income and Expenditure line in the Comprehensive Income and Expenditure

Statement are based upon the carrying amount of the asset multiplied by the effective rate of interest for the instrument. Any gains or losses in fair value that might arise are not accounted for until the instrument matures or is sold.

Allowances for impairment losses have been calculated for amortised cost assets, applying the expected credit losses model. Changes in loss allowances (including balances outstanding at the date of derecognition of an asset) are debited/credited to the Financing and Investment Income and Expenditure line in the Comprehensive Income and Expenditure Statement.

Changes in the value of assets carried at fair value are debited/credited to the Financing and Investment Income and Expenditure line as they arise.

### 27. Employee Benefits

Short-term employee benefits such as wages and salaries, paid annual leave, sick leave and expenses are paid on a monthly basis and reflected as expenditure in the relevant service line within the Comprehensive Income and Expenditure Statement.

### Post-Employment Benefits: Pensions

As part of the terms and conditions of employment of its officers, the Council makes contributions towards the cost of post-employment benefits. Although these benefits will not actually be payable until employees retire, the Council has a commitment to fund the payments (for those benefits) and to disclose them at the time that employees earn their future entitlement.

Employees of the Council are members of three separate pension schemes:

- The Teachers' Pension Scheme, administered by Capita Teachers' Pensions on behalf of the Department for Education (DfE);
- The Local Government Pension Scheme, administered by the Royal Borough of Windsor and Maidenhead;
- The NHS Pension Scheme, administered by NHS Pensions.

The Local Government Pension Scheme provides defined benefits to members, specifically retirement lump sums and pensions, earned as employees working for the Council, or for related parties. Under IAS 19 and CIPFA Code requirements, the Council recognises the cost of postemployment benefits in the reported cost of services when these amounts are earned by employees rather than when the benefits are eventually paid as pensions. The Council will make an additional Employer contribution in the region of £4.8m in 2021/22 to reduce the scheme liability.

The Teachers and NHS plans are defined benefit schemes which are accounted for as defined contribution schemes. This is because the arrangements for these schemes mean that future defined benefit liabilities are not readily identifiable, and therefore no liabilities for future payment of benefits are recognised in the Balance Sheet. Services are charged with employer contributions to the Teachers and NHS schemes in the Comprehensive Income and Expenditure Statement within the appropriate financial year. The Council's 2021/22 Employer contribution level is at 23.68% in respect of the Teachers' scheme.

#### **Defined Benefit Pension Schemes**

#### **Local Government Pension Scheme**

The liabilities of the Royal Berkshire Pension Fund attributable to the Council are included in the Balance Sheet on an actuarial basis. The basis of calculation is the projected unit method - specifically an assessment of the future payments that will be made in relation to retirement benefits earned to date by employees, including assumptions about mortality rates, employee turnover rates and projections of projected earnings for current employees. This future liability is then discounted back to present value using a discount rate determined by reference to market yields at the Balance Sheet date of high quality corporate bonds.

The assets of the Royal Berkshire Pension Fund attributable to the Council are held in the Balance Sheet at fair value. The change in the net pension liability is analysed into the following components:

- 1. Service cost. This comprises current service cost allocated in the Comprehensive Income and Expenditure Statement to the services for which the employees worked. Past service cost debited to the surplus or deficit on the provision of services in the Comprehensive Income and Expenditure Statement;
- Net interest on the net defined benefit liability – charged to the Financing and Investment Income and Expenditure line in the Comprehensive Income and Expenditure Statement;
- Re-measurements, these comprising the return on plan assets (excluding amounts included in net interest on the net defined benefit liability/(asset) - charged to the Pensions Reserve as Other Comprehensive Income and Expenditure. Actuarial gains and losses – changes in the net pension liability that arise because events have not coincided with assumptions made at the last actuarial valuation or because the actuaries have updated their assumptions charged to the Pensions Reserve as Other Comprehensive Income and Expenditure;

4. Contributions paid to the pension fund are charged to the General Fund via an accounting entry in the Movement in Reserves Statement to replace the service cost items above discretionary benefits.

### **Discretionary Benefits**

The Council has restricted powers to make discretionary awards of retirement benefits in the event of early retirements of employees. Any resulting liabilities are accrued in the year of the award and are accounted for using the same policies applied for liabilities relating to the Royal Berkshire Pension Fund.

#### Curtailments

The cost of curtailments arising as a result of the payment of unreduced pensions on early retirement have been calculated by the Actuary. The amounts calculated are the curtailment costs which affect the Council's Local Government Pension Scheme liabilities.

### 28. Collection Fund

The Collection Fund shows the transactions of the billing authority in relation to the collection of Council Tax and Non-Domestic Rates from local taxpayers, and its subsequent distribution to local authorities and the Government. There is no requirement for a separate Collection Fund Balance Sheet since the assets and liabilities arising from collecting Non-Domestic Rates and Council Tax belong to the bodies concerned, including major preceptors, the billing authority and Central Government. The Council's share of Council Tax and Business Rates income is reflected in the Comprehensive Income and Expenditure Statement on an accruals basis in line with the Code, Income due from Council Tax and ratepayers is recognised in full at 1 April, this date being the start of the financial year.

The Council's share of Council Tax and Business Rates income is reflected in the Comprehensive Income and Expenditure Statement on an agency basis, consistent with the requirements of the Code. However, the amount to be reflected in the General Fund is determined by regulation. Therefore, there is an adjustment for the difference between the accrued income and the statutory credit made through the Movement in Reserves Statement and the Collection Fund Adjustment Account.

The Council, as a billing authority, is statutorily required under Section 89 of the Local Government Finance Act 1988 to maintain a separate Collection Fund account as agent into which all transactions relating to collection of Business Rates and Council Tax income from taxpayers and distribution to local government bodies and Central Government are made. The Collection Fund account is accounted for separately from the General Fund.

Surpluses or deficits on the council tax income and distributions are apportioned to the relevant precepting body in the following financial year in proportion to each body's Band D Council Tax amount.

#### **Council Tax**

Council tax is charged on residential properties based upon valuation bandings established when the system was introduced in 1993. The number of properties in each band and calculation of the tax base (adjusted to reflect relevant discounts and exemptions) is approved by Full Council annually as part of the budget-setting process.

#### **National Non-Domestic Rates**

The Council collects Business Rates for its area based on rateable values (as determined by the Valuation Office Agency) and multiplier indices as determined by Central Government. The total income estimated to be received in the year is notified to related bodies in the immediately preceding January in accordance with statutory regulations.

### 29. Termination Benefits

Termination benefits are charged on an accruals basis to the appropriate service or to the specified segment in the appropriate line in the Comprehensive Income and Expenditure Statement (where these sums relate to pensions enhancements) at the earlier of when the Council can no longer withdraw the offer of those benefits or when the Council recognises costs for a restructuring.

# Note 2: Accounting standards issued but not yet adopted

In accordance with the Code, there is a requirement for the Authority to disclose a change in accounting policy to be applied retrospectively unless alternative transitional arrangements are specified in the Code. The Code specifies in paragraph 3.3.4.3 that the Authority should disclose information relating to an impact resulting from those changes to new accounting standards issued but not yet adopted. In 2020/21, there are no such relevant standards.

# Note 3: Critical judgements in applying accounting policies

In applying the accounting policies set out in Note 1, the Council has had to make certain critical judgements about complex transactions or those involving uncertainty regarding future events.

The critical judgements made in the Statement of Accounts are:

### 3.1 Schools

 The Council has assessed the legal framework underlying each type of school and determined the treatment of non-current assets within the Statement of Accounts according to whether it owns or has some responsibility for, control over or

- benefit from the service potential of the premises and land occupied;
- The Council has considered its accounting classification for each school and accordingly school assets for community schools have been recognised within the Balance Sheet;
- The Council has not recognised assets relating to academies, voluntary aided, voluntary controlled or foundation secondary schools as it is of the opinion that these assets are not controlled by the Council. In the case of voluntary aided and voluntary controlled schools, these assets were deemed to be controlled by the relevant dioceses following consultation and review;
- The transfer of schools to academies is recognised as a disposal from the Council's Balance Sheet on the date that the school converts to academy status. No impairment is recognised by the Council prior to the transfer.

### 3.2 Pension Fund

The administering authority for the Pension Fund is the Royal Borough of Windsor and Maidenhead. The Pension Fund Committee oversees the management of the fund and day-to-day administration is undertaken by a team within the administering authority.

Some functions are undertaken by the Council's professional advisor - Barnett Waddingham. Further to consultation between the two parties, the administering Authority is responsible, with professional advice from the consultant Actuaries, for preparing and maintaining the Investment and Funding Strategy Statement. Generally a defined benefit pension scheme is exposed to a number of risks including investment, interest rate, inflation and longevity risks. (see Note 38.4).

#### 3.3 Covid-19

The financial impact of the Covid-19 pandemic has affected the whole of local government. The Council's actions (aided by additional funding from Central Government) have attempted to address the significant uncertainties arising. The Council is fortunate that it does not have involvement in the industries primarily affected by the financial impact of Covid-19, these including travel, airlines and other significant commercial ventures. Furthermore, the Council does not place over-reliance on one specific income stream. Management feel that the operational judgements made will protect the Council's future financial position.

### 3.4 PPE Valuation Uncertainty

The UK's official departure from the European Union (EU) and Covid-19 have both created uncertainty within property markets and the costs associated with these markets during 2020/21. Covid-19 has and continues to impact many aspects of daily life and the global economy with some real estate markets having experienced lower levels of transactional activity and liquidity. Nevertheless, most property markets are now properly functioning again, with transactional volumes and other relevant evidence at levels where an adequate quantum of market data exists upon which to place judgement and base opinions of value.

### 3.5 Future funding of Local Government

There is a high degree of uncertainty regarding future levels of funding for local government, including a full review of the Settlement Funding assessment. The proposed structure of the relative needs assessment in context set out the removal of:

- The deprivation top-up;
- The additional population top-up;
- The fixed amount for each Local Authority;
- Density and sparsity assume no changes as the impact of removal cannot be assessed.

The Authority has determined however that this uncertainty is not yet sufficient to provide an indication that the assets of the Council might be impaired as a result of a need to close facilities and reduce service levels. The Authority prepares a detailed Medium-Term Financial Strategy 2020 to 2024, which models risks and helps identify the corrective actions required to mitigate those risks. With reduced and/or no levels of Revenue Support Grant, the Authority continues to identify additional income streams, including the potential acquisition of commercial properties and other joint operating ventures.

#### 3.6 Business Rate Retention

The Authority entered into a 75% pilot under a Pooling arrangement with other Berkshire authorities during 2019/20. As a result of the high levels of growth in Business Rate Retention for the Council, the Authority has returned to a 50% scheme for 2020/21. The Authority has a 49% share in the scheme, with Central Government holding 50% and The Royal Berkshire Fire and Rescue Service holding 1%.

# Note 4: Assumptions made about the future and other Major Sources of Estimation Uncertainty

The Statement of Accounts contains estimates that are based upon assumptions made by the Authority regarding the future or events that are otherwise uncertain. Estimates are made taking into account historical experience, current trends and other relevant factors. However, because balances cannot be determined with full certainty, actual results could be materially different from the original assumptions

and estimates. The items in the Authority's Balance Sheet at 31 March 2021 for which where is a significant risk of material adjustment in forthcoming financial years are as follows. Where uncertainties occur within the comparative year this will be stated.

Item	Uncertainties	Effect if Actual Results Differ from Assumptions
Valuations of Property, Plant and Equipment	Land and Property asset valuations have been subject to ongoing market review and these effects may theoretically be variable between valuation methods and assumptions. For specialised assets valued using the Depreciated Replacement Cost (DRC)	As DRC properties will be based upon the RICS BCIS Cost guides and componentised valuations and based on Gross Value, this could impact a total of £0.46m for assets valued using the DRC methodology.
	method, a valuation impairment/increase may be relevant within the financial year to 31 March 2021.	As reported, no relevant impairment factor was identified and therefore no resulting downward valuation (Gross Value) would be realised.
Existing Use Value (EUV)/Fair Value (FV) measurements	Non-specialised assets valued at the EUV or FV bases were subject to increases of between -3% and +5% depending on the sector, with no resulting changes to Development Land and Community Assets.	There were three assets valued as PPE (EUV) and one Investment (FV) asset which were not land assets, and therefore the resulting impact if an impairment of -3% was applied would be £0.156m. All other assets valued were land sites.
Pension Liability	Estimation of the net liability to pay pensions depends upon a number of complex accounting judgements, including the discount rate used, the rate at which salaries are projected to increase, changes in retirement ages, mortality rates and unexpected returns on Pension Fund assets. The Authority has engaged Barnett Waddingham as Actuary to provide expert advice regarding the assumptions to be applied.	The effects of the net pension liability of changes to individual assumptions can be measured. The sensitivity analysis from the Actuary has indicated increases of around 0.1% to the discount rates over the triennial period. For example, a +0.1% increase in the discount rate assumption would result in a decrease in projected service cost from £31.205m to £30.336m. An increase in the salary rate of +0.1% would result in an increase in projected service cost from £31.205m to £31.222m.
Business Rate Provision Appeals	As at 31 March 2021, the Council has increased the Appeals provision by £0.8m. This was based upon the use of a 5.7% calculation for appeals in the 2017 list. It was necessary to increase the provision due to the levels of uncertainty surrounding the outcome of Business Rates appeals relating to past financial years and as a result of the potential impact of Covid-19 on the Collection Fund.	If the provision for appeals requirement was increased by 2% above the NNDR3 provision, this would equate to an increase of £1.3m shared across Central Government (25%), The Royal Berkshire Fire and Rescue Service (1%) and West Berkshire Council (74%).

# Note 5: Material Items of Income and Expense

The CIPFA Code requires that where items are not disclosed on the face of the Comprehensive Income and Expenditure Statement, the nature and amount of material items should be disclosed in a Note to the Accounts. The following items fall within this category:

- Dedicated Schools Grant (DSG) 2020/21 expenditure of £96.9m was supported by in-year DSG Grant funding;
- Covid-19 grant funding the Council received a total of £12.0m in 2020/21 (2019/20: £3.2m). Further details are disclosed within Note 33.1 – Grant Income.

### Note 6: Events after the Balance Sheet Date

After preparing the Statement of Accounts for 2020/21, and after the Balance Sheet date of 31 March 2021, the Section 151 office authorised the Statement for Accounts for issue on 25 September 2023. There are no adjusting Post Balance Sheet Events.

# Note 7: Expenditure and Funding Analysis:

The Expenditure and Funding Analysis shows how annual expenditure is funded from resources (government grants, rents, council tax and business rates) by local

authorities in comparison with the resources earned by authorities in accordance with generally accepted accounting practices. It also shows how this expenditure is allocated for decision making purposes between the Council's directorates. Income and expenditure accounted for under

generally accepted accounting practices is presented more fully in the Comprehensive Income and Expenditure Statement. The Council's key reportable segments are the individual Directorates as defined within the organisational structure.

	2019/20				2020/21	
Net expenditure chargeable to the General Fund £'000	Adjustments (see Note 7A)	Net expenditure in the Comprehensive Income and Expenditure Statement £'000	Expenditure and Funding Analysis	Net expenditure chargeable to the General Fund £'000	Adjustments (see Note 7A)	Net expenditure in the Comprehensive Income and Expenditure Statement £'000
£ 000	£ 000	£ 000		£ 000	2.000	2,000
51,797	34,964	86,761	People Directorate	50,994	25,702	76,696
26,835	18,065	44,900	Place Directorate	27,245	13,840	41,085
6,984	4,661	11,645	Resources Directorate	19,699	9,885	29,584
553	583	1,136	Chief Executive	313	0	313
86,169	58,273	144,442	Net cost of services	98,251	49,427	147,678
(93,056)	(41,582)	(134,638)	Other income and expenditure	(120,131)	(37,792)	(157,923)
(6,887)	16,691	9,804	(Surplus)/deficit on the provision of services	(21,880)	11,635	(10,245)
(29,955)			Opening General Fund 1 April	(36,772)		
(16,691)			Plus adjustments between Accounting and Funding Basis	(11,635)		
70			Other adjustments to General Fund	0		
9,804			(Plus)/less (surplus)/deficit on the provision of services	(10,245)		
(36,772)			Closing General Fund 31 March	(58,652)		

### Note: 7A Note to the Expenditure and Funding Analysis

Adjustments between Funding and Accounting Basis

Column 1 - Adjustments for capital purposes – this column adds in depreciation and impairment and

revaluation gains and losses in the services line, and for:

- Other operating expenditure adjusts for capital disposals with a transfer of income on disposal of assets and the amounts written off for those assets.
- Financing and investment income and expenditure the statutory charges for capital financing ie Minimum Revenue Provision and other revenue contributions are deducted from other income and expenditure as these are not chargeable under generally

- accepted accounting practices.
- Taxation and non-specific grant income and expenditure capital grants are adjusted for income not chargeable under generally accepted accounting practices. Revenue grants are adjusted from those receivable in the year to those receivable without conditions or for which conditions were satisfied throughout the year. The taxation and non-specific grant income and expenditure line is credited with capital grants receivable in the year without conditions or for which conditions were satisfied in the year.

### Column 2 - Net Change for Pensions

Adustments Net change for the removal of pension contributions and the addition of IAS 19 Employee Benefits pension-related expenditure and income: For services this represents the removal of the employer pension contributions made by the Authority as allowed by statute and the replacement with current service costs and past service costs. For financing and investment income and expenditure-net interest on the defined benefit liability is charged to the Comprehensive Income and Expenditure Statement.

### Column 3 - Other Non-Statutory adjustments Other differences between amounts debited/credited to the Comprehensive Income and Expenditure

Statement and amounts payable/receivable to be recognised under statute:

For Financing and investment income and expenditure the other differences column recognises adjustments to the General Fund for the timing differences for premiums and discounts. The charge under Taxation and non-specific grant income and expenditure represents the difference between what is chargeable under Statutory Regulations for Council Tax and NNDR that was projected to be received at the start of the year and the income recognised under generally accepted accounting practices in the Code. This is a timing difference as any difference will be brought forward in future surpluses or deficits on the Collection Fund.

	2019	9/20				202	0/21	
Adjustments for capital purposes	Net change for pension adjustments	Statutory adjustments	Total adjustments	Adjustments between Funding and Accounting Basis	Adjustments for capital purposes	Net change for pension adjustments	Statutory adjustments	Total adjustments
£'000	£'000	£'000	£'000		£'000	£'000	£'000	£'000
17,665	17,600	(301)	34,964	People Directorate	9,888	15,011	803	25,702
9,126	9,094	(155)	18,065	Place Directorate	5,324	8,083	433	13,840
2,354	2,347	(40)	4,661	Resources Directorate	3,803	5,773	309	9,885
295	293	(5)	583	Chief Executive	0	0	0	0
29,440	29,334	(501)	58,273	Net cost of services	19,015	28,867	1,545	49,427
				Other income and expenditure from Expenditure and				
(29,103)	(14,158)	1,679	(41,582)	Funding Analysis	(37,336)	(14,754)	14,298	(37,792)
				Difference between General Fund surplus or deficit and Comprehensive Income and Expenditure Statement (surplus)/deficit on the provision of				
337	15,176	1,178	16,691	services	(18,321)	14,113	15,843	11,635

### Note 7B: Segmental income

Income received according to the Authority's operating segments is analysed as follows:

2019/20 Restated**		2020/21		
Income from services	Segmental income	Income from services		
£'000		£'000		
(129,569) People	Directorate	(157,292)		
(21,022) Place I	(21,022) Place Directorate			
(47,482) Resou	(42,579)			
(105) Chief E	(820)			
(198,178) Total i	(217,197)			

<sup>\*\*</sup> For further details, please refer to Note 41 - Prior Period Adjustments

# Note 8: Adjustments between accounting basis and funding basis under regulations

The resources available to the Council in any financial year and the expenses that are charged against those resources are specified by statute (the Local Government Act 2003 and the 2003 Regulations). Where the statutory provisions differ from the accruals basis used in the Comprehensive Income and Expenditure Statement, adjustments to the accounting treatment are made in the Movement in Reserves. Statement (MiRS) so that usable reserves reflect the funding available at the yearend. Unusable reserves are created to manage the timing differences between the accounting and funding bases. The material adjustments are summarised as follows:

2222/24	Usable Reserves						
2020/21							
	General	Capital	Capital Grants	Movement in			
	Fund Total	Receipts	Unapplied	Unusable			
	£'000	Reserve £'000	Account £'000	Reserves £'000			
	£ 000	£ 000	£ 000	2.000			
Adjustments to revenue resources							
Amounts by which income and expenditure included in the comprehensive							
income and expenditure statement are different from revenue for the year							
calculated in accordance with statutory requirements							
Accumulated Dedicated Schools Grant (DSG) deficit (transferred to the	(1,461)	0	0	1.461			
DSG Adjustment Account)	(1,401)	U	U	1,401			
Pension costs (transferred to (or from) the Pension Reserve)	14,113	0	0	(14,113)			
Council Tax and NNDR (transferred to (or from) the Collection Fund	15,759	0	0	(15,759)			
Adjustment Account)	,	-	•				
Holiday pay (transferred to the Accumulated Absences Account Reserve)	1,545	0	0	(1,545)			
Reversal of entries included in the surplus or deficit on the provision of							
services in relation to capital expenditure (these items are charged to the	25,707	0	0	(25,707)			
Capital Adjustment Account)							
Total adjustments to revenue resources	55,663	0	0	(55,663)			
·							
Adjustments between revenue and capital resources							
Statutory provision for the repayment of debt (transfer from the Capital	(7,360)	0	0	7.360			
Adjustment Account)	(1,000)	O	O	7,000			
Total adjustments between revenue and capital resources	(7,360)	0	0	7,360			
A -11							
Adjustments to capital resources Use of the Capital Receipts Reserve to finance capital expenditure	(1,073)	1,073	0	0			
Application of capital grants to capital financing transferred to the Capital	(1,073)	1,073	U	U			
Adjustment Account	(37,336)	0	7,643	29,693			
Application of capital expenditure amounts within the Capital Grants							
Unapplied Account	1,741	0	(1,741)	0			
Chapping Andrews							
Total adjustments to capital resources	(36,668)	1,073	5,902	29,693			
Total adjustments	11,635	1,073	5,902	(18,610)			

### Note 8: Adjustments between accounting basis and funding basis under regulations (continued)

2019/20		Usable Rese	erves	
	General Fund Total	Capital Receipts Reserve	Capital Grants Unapplied Account	Movement in Unusable Reserves
	£'000	£'000	£'000	£'000
Additional to the second of th				
Adjustments to revenue resources  Amounts by which income and expenditure included in the comprehensive income and expenditure statement are different from revenue for the year calculated in accordance with statutory requirements				
Pension costs (transferred to (or from) the Pension Reserve)	15,176	0	0	(15,176)
Council Tax and NNDR (transferred to (or from) the Collection Fund Adjustment Account)	1,679	0	0	(1,679)
Holiday pay (transferred to the Accumulated Absences Account Reserve)	(501)	0	0	501
Reversal of entries included in the surplus or deficit on the provision of services in relation to capital expenditure (these items are charged to the Capital Adjustment Account)	34,928	0	0	(34,928)
Total adjustments to revenue resources	51,282	0	0	(51,282)
Total adjustinents to revenue resources	31,202	U	<u> </u>	(31,202)
Adjustments between revenue and capital resources				
Statutory provision for the repayment of debt (transfer from the Capital Adjustment Account)	(7,429)	0	0	7,429
Total adjustments between revenue and capital resources	(7,429)	0	0	7,429
A.P. of the office of Males and Male				
Adjustments to capital resources Use of the Capital Receipts Reserve to finance capital expenditure	(114)	4,708	0	(4,594)
Application of capital grants and contributions to finance capital expenditure	(27,048)	0	(5,211)	32,259
Total adjustments to capital resources	(27,162)	4,708	(5,211)	27,665
Total adjustments	16,691	4,708	(5,211)	(16,188)

### Note 9: Movements in Earmarked General Fund Reserves

	Balance at 1 April 2019	Transfers out 2019/20	Transfers in 2019/20	Balance at 31 March 2020	Reclassifications	Transfers out 2020/21	Transfers in 2020/21	Balance at 31 March 2021
	£'000	£'000	£'000	£'000	£'000	£'000	£'000	£'000
Balances held by schools under a scheme of								
delegation	5,334	0	75	5,409	(100)	0	2,711	8,020
DSG overspend	(100)	0	0	(100)	100	0	0	C
Special expenses	(20)	0	16	(4)	0	0	10	6
Self-insurance fund	955	0	189	1,144	0	(4)	0	1,140
Long-term commitment	771	(60)	0	711	0	(58)	0	653
Specific earmarked reserves	14,174	0	2,770	16,944	0	0	12,692	29,636
Waste management strategy	620	(470)	0	150	0	(3)	0	147
Covid Reserve	0	0	3,279	3,279	0	0	2,637	5,916
Council Tax Volatility Reserve	0	0	1,210	1,210	0	(193)	0	1,017
Total Earmarked General Fund Reserves	21,734	(530)	7,539	28,743	0	(258)	18,050	46,535

### Note 10: Other Operating Expenditure

Other operating expenditure reported includes Parish Council precepts costs, all levies payable and losses generated from the in-year disposal of non-current assets.

2019/20		2020/21
Net expenditure	Other operating expenditure	Net expenditure
£'000		£'000
4,210 Parish	n Council precepts	4,364
155 Levie	S	158
3,559 Losse	es on the disposal of non-current assets	4,751
7,924 Total		9,273

# Note 11: Financing Investment Income and Expenditure

2019/20			2020/21
Net expenditure	et expenditure Financing and investment income and expenditure		Net expenditure
£'000			£'000
7,637 Int	terest payable and similar charges	18.2	7,496
7,577 Ne	et interest on the net defined benefit liability	38	6,776
	erest receivable and similar income	18.2	(261)
2,562 Inc 2,562 ch	come and expenditure in relation to investment properties and anges in their fair value	16.1	(2,748)
			44.000
16,881 To	otai		11,263

Financing and investment income and expenditure includes interest receivable and payable on the Council's investment portfolio. The Council's net rental income on the properties it holds purely for investment purposes is also included. It also includes the interest element of the pension fund liability.

# Note 12: Taxation and non specific grant income and expenditure

This note consolidates all non-specific grants and contributions receivable that cannot be identified with individual service expenditure and therefore cannot be credited to the gross income amount relevant to the service area. All capital grants and contributions are credited to non-specific grant income even if service-specific. The note also identifies the Council's proportion of council tax and business rates used to fund in-year service activities.

2019/20		2020/21
Net income	Taxation and non-specific grant income and expenditure	Net income
£'000		£'000
(100,788)	Council tax income	(105,546)
(26,152)	Business Rate Retention Scheme	2,769
(3,400)	Non-ringfenced government grants	(38,100)
(29,103)	Capital grants and contributions	(37,582)
(159,443)		(178,459)

### Note 13: Income and Expenditure analysed by nature

2019/20 Restated**	The Authority's income and expenditure is analysed as follows:	2020/21
£'000		£'000
136,408	Employee benefit expenses	147,887
260,853	Other service expenses	236,229
13,707	Depreciation, amortisation and impairment	13,725
7,637	Interest payments	7,496
4,365	Precepts and levies	4,522
3,559	Losses on disposal of non-current assets	4,751
426,529	Total expenditure	414,610
( , , ,	Fees, charges and other service income	(57,186)
(895)	Interest and investment income	(261)
(169,346)	Income from Council Tax and NNDR	(128,155)
(184,071)	Government grants and contributions	(239,253)
(416,725)	Total income	(424,855)
9,804	(Surplus)/deficit on the provision of services	(10,245)

<sup>\*\*</sup> For further details, please refer to Note 41 - Prior Period Adjustments

### Note 14: Property, Plant and Equipment

The PPE policies are outlined in the Accounting Policies in Note 1 - section 21

Movements in 2020/21						
	Other land and buildings	Vehicles, plant, furniture & equipment	Community assets	Surplus assets	Assets under construction	Total property, plant and equipment
	£'000	£'000	£'000	£'000	£'000	£'000
Cost or valuation 1 April 2020	336,454	25,292	20	0	4,260	366,026
Additions	7,201	2,621	0	11	3,172	13,005
Revaluation decreases recognised in the revaluation reserve	(1,048)	0	0	0	0	(1,048)
Revaluation decreases recognised in the surplus/deficit on the provision of services	(1,588)	0	0	0	0	(1,588)
Derecognition-disposals	(2,341)	(266)	0	0	0	,
Derecognition-other	(455)	(4,632)	0	0	0	
Assets reclassified (to)/from held for sale	(3,547)	0	0	2,969	0	, ,
Other movements in cost or valuation	0	0	0	0	0	, ,
At 31 March 2021	334,676	23,015	20	2,980	7,432	
Accumulated depreciation and impairment						
As at 1 April 2020	(2,071)	(16,269)	0	0	0	(18,340)
Depreciation charge	(3,795)	(1,939)	0	0	0	(-) - )
Depreciation written out to the revaluation reserve Depreciation written out to the surplus/deficit on the	1,006	0	0	0	0	1,006
provision of services	0	0	0	0	0	0
Impairment losses/(reversals) recognised in the surplus/deficit on the provision of services	168	0	0	0	0	168
Derecognition-disposals	0	188	0	0	0	188
Derecognition-other	20	3,626	0	0	0	3,646
Other movements in depreciation and impairment  At 31 March 2021	(4,672)	0 (14,394)	0 <b>0</b>	0 <b>0</b>	0	
Net book value						
At 31 March 2021	330,004	8,621	20	2,980	7,432	
At 31 March 2020	334,383	9,023	20	0	4,260	347,686

### Note 14: Property, Plant and Equipment (continued)

Movements in 2019/20						
	Other land and buildings	Vehicles, plant, furniture & equipment	Community assets	Surplus assets	Assets under construction	Total property, plant and equipment
	£'000	£'000	£'000	£'000	£'000	£'000
Cost or valuation 1 April 2019	321,424	29,292	20	89	2,260	353,085
Additions	4,763	2,497	0	0	2,000	9,260
Donations						
Revaluation increases recognised in the revaluation reserve	14,833	0	0	0	0	14,833
Surplus assets revaluation increases/(decreases) charged to reserves	0	0	0	0	0	0
Revaluation decreases recognised in the surplus/deficit on the provision of services	(2,763)	0	0	0	0	(2,763)
Derecognition-disposals	(4,376)	(844)	0	0	0	· · · /
Derecognition-other	Ó	Ó	0	0	0	
Assets reclassified (to)/from held for sale	0	0	0	0	0	0
Other movements in cost or valuation	2,573	(5,653)	0	(89)	0	(3,169)
At 31 March 2020	336,454	25,292	20	0	4,260	366,026
Accumulated depreciation and impairment						
At 1 April 2019	(4,957)	(19,687)	0	0	0	(24,644)
Depreciation charge	(5,471)	(1,571)	0	0	0	(7,042)
Depreciation written out to the revaluation reserve	3,936	0	0	0	0	3,936
Depreciation written out to the surplus/deficit on the						
provision of services	0	0	0	0	0	0
Impairment losses/(reversals) recognised in the						
surplus/deficit on the provision of services	2,978	0	0	0	0	,
Derecognition-disposals	1,443	376	0	0	0	,
Derecognition-other	0	0	0	0	0	
Other movements in depreciation and impairment	0	4,613	0	0	0	,
At 31 March 2020	(2,071)	(16,269)	0	0	0	(18,340)
Net book value :						
At 31 March 2020	334,383	9,023	20	0	4,260	
At 31 March 2019	316,467	9,605	20	89	2,260	328,441

### Note 14.1: Infrastructure Assets

Movements in 2020/21	
	Infrastructure assets
	£'000
Opening Net Book Value 1 April 2020	178,514
Additions	16,563
Revaluation increases / (decreases) recognised in the revaluation reserve	0
Revaluation increases / (decreases) recognised in the surplus / deficit on the provision of services	0
Derecognition - disposals	0
Derecognition - other	(374)
Assets reclassified (to) / from held for sale	0
Other movements in cost or valuation	0
Depreciation charge	(6,242)
Depreciation written out to the revaluation reserve	0
Depreciation written out to the surplus / deficit on the provision of services	0
Impairment losses / (reversals) recognised in the surplus . Deficit on the provision of services	0
Derecognition - disposals	0
Net Book Value 31 March 2021	188,461

In accordance with the Temporary Relief offered by the Update to the Code on infrastructure assets this note does not include disclosure of gross cost and accumulated depreciation for infrastructure assets because historical reporting practices and resultant information deficits mean that this would not faithfully represent the asset position to the users of the financial statements.

Gross cost and accumulated depreciation amounts for infrastructure assets for the 2020/21 and 2019/20 financial years have not been reported as there is currently no established methodology that can be applied to accurately apportion gross book values betwen cost and depreciation. The net book values of infrastructure assets disclosed in the note in respect of both financial years are unaffected, and the Council has concluded that this presentation does not have a materially adverse impact upon the understandability of the financial statements.

Comparative movements: Movements in 2019/20	
	Infrastructure assets £'000
Opening Net Book Value 1 April 2019	166,135
Additions	18,372
Revaluation increases / (decreases) recognised in the	10,572
revaluation reserve	0
Surplus assets revaluation increases / (decreases)	Ů
charged to reserves	0
Revaluation increases / (decreases) recognised in the	
surplus / deficit on the provision of services	0
Derecognition - disposals	0
Derecognition - other	0
Assets reclassified (to) / from held for sale	0
Other movements in cost or valuation	0
Depreciation charge	(5,993)
Depreciation written out to the revaluation reserve	0
Depreciation written out to the surplus / deficit on the	
provision of services	0
Impairment losses / (reversals) recognised in the surplus .	
Deficit on the provision of services	0
Derecognition - disposals	0
Derecognition - other	0
Other movements in depreciation and impairment	0
Net Book Value 31 March 2020	178,514

### Note 14.2: Revaluations

	Other land and buildings	Vehicles, plant, furniture & equipment	Infrastructure assets	Community assets	Surplus assets	Assets under construction	Total property, plant and equipment	
	£'000	£'000	£'000	£'000	£'000	£'000	£'000	
Carried at historical cost	0	8,621	188,461	20	26	7,432	204,560	
Valued at current value as at:								
31 March 2021	59,617	0	0	0	2,955	0	62,572	
31 March 2020	129,885	0	0	0	0	0	129,885	
31 March 2019	127,475	0	0	0	0	0	127,475	
31 March 2018	401	0	0	0	0	0	401	
31 March 2017	12,625	0	0	0	0	0	12,625	
Total cost or valuation	330,003	8,621	188,461	20	2,981	7,432	537,518	

### Note 15: Heritage Assets

The Berkshire Record Office (BRO) holds the historic archives of the Royal County of Berkshire. Located in Reading, the building was built and is owned by West Berkshire Council on land owned by Reading Borough Council. The staff are employed by Reading Borough Council. The purpose of the BRO is to locate and preserve archives and records relating to the Royal County of Berkshire and its people, and

make them available for all to research. Established in 1948, the BRO is run as a joint service for the six district Councils that provide local services in Berkshire - www.berkshirerecordoffice.org.uk/.

The West Berkshire Museum is a Council service. It is responsible for the protection and care of approximately 35,000 objects relating to the history of the district from prehistoric times to the present day - www.westberkshireheritage.org/museumcollections.

The collections are not subject to revaluation within an annual revaluation programme. The collection's current insurance value is £219,000. This value is deemed immaterial in the context of the Council's Statement of Accounts. The Council is undertaking a project in 2021/22 to fully value these collections for insurance purposes.

### **Note 16.1: Investment Properties**

The following items of income and expense have been accounted for in the Financing and Investment Income & Expenditure line in the Comprehensive Income and Expenditure Statement.

2019/20 2020/21 £'000 £'000 Rental income from Investment Properties 4,767 3,529 Downward revaluations (6,737)(277)Direct operating expenses arising from Investment **Properties** (592)(2,562)2,748 Net gain/(loss)

The following table summarises the movement in the fair value of Investment Properties during the year:

Movement in the fair value of Investment Properties	2019/20	2020/21
	£'000	£'000
Balance at the start of the year	75,950	66,570
Additions:		
Purchases	0	22
Construction	0	0
Subsequent expenditure	0	0
Disposals	(158)	0
Net gains/losses from fair value adjustments	(6,737)	(277)
Transfers:		
To Property, Plant and Equipment	(2,484)	0
Other changes	(1)	0
Balance at the end of the year	66,570	66,315

There have been no changes in the techniques used to value Investment Properties during 2020/21.

### Note 16.2: Fair Value Hierarchy of Investment Properties

Details of the authority's investment properties and information about the fair value hierarchy as at 31 March are as follows:

Fair value hierarchy 2020/21  Recurring fair value measurements using:	Quoted prices in active markets for identical assets (Level 1)	Other significant observable inputs (Level 2)	Significant unobservable inputs (Level 3)	Fair value as at 31 March 2021	
	£'000	£'000	£'000	£'000	
Commercial units	0	66,315	0	66,315	
Total	0	66,315	0	66,315	

Fair value hierarchy 2019/20  Recurring fair value measurements using:	Quoted prices in active markets for identical assets (Level 1)	Other significant observable inputs (Level 2)	Significant unobservable inputs (Level 3)	Fair value as at 31 March 2020
	£'000	£'000	£'000	£'000
Commercial units	0	66,570	0	66,570
Total	0	66,570	0	66,570

### Fair value measurement of non-financial assets:

The Authority's accounting policy for fair value measurement of financial assets is disclosed in Note 1.26. The Authority also measures some of its non-financial assets such as surplus assets and investment properties and some of its financial instruments such as equity shareholdings [other financial instruments as applicable] at fair value at each reporting date. Fair value is the price that would be received to sell an asset in an orderly transaction between market participants at the measurement date. The fair value measurement assumes that the transaction

to sell the asset takes place either:

a) in the principal market for the asset; or b) in the absence of a principal market, in the most advantageous market for the asset.

The Authority measures the fair value of an asset using the assumptions that market participants would use when pricing the asset, assuming that market participants act in their economic best interest.

When measuring the fair value of a nonfinancial asset, the Authority takes into account a market participant's ability to generate economic benefits by using the asset in its highest and best use or by selling it to another market participant that would use the asset in its highest and best use.

The Authority uses valuation techniques that are appropriate in the circumstances and for which sufficient data is available. maximising the use of relevant observable inputs and minimising the use of unobservable inputs. Level 2 assets are financial assets and liabilities that do not have regular market pricing but whose fair values can be determined based upon other data or market prices. Level 2 inputs include quoted prices for similar assets or liabilities in active markets, quoted prices for identical or similar assets or liabilities in markets which are not active and inputs (other than quoted prices) that are observable for the asset or liability, examples including implied volatilities and credit spreads.

No transfers within the applicable asset categories have occurred during 2020/21.

### Note 17: Intangible Assets

The Authority accounts for its software, licences and internally-generated software as intangible assets, to the extent that the software is not part of a particular I.T. system and accounted for as part of the hardware item of Property, Plant and Equipment. All software is given a finite useful life, based on assessments of the period that the software is expected to be of benefit to the Authority.

2019/20				2020/21	
Internally generated assets	Other assets	Total	Internally generated assets	Other assets	Total
£'000	£'000	£'000	£'000	£'000	£'000
0	5,653	5,653 Gross carrying amounts	0	5,942	5,942
0	(4,613)	(4,613) Accumulated amortisation	0	(4,929)	(4,929)
		Net carrying amount at			
0	1,040	1,040 the start of the year	0	1,013	1,013
		Additions:			
0	289	289 Purchases	0	675	675
0	(316)	(316) Amortisation for the year	0	(314)	(314)
0	0	0 Disposal-cost	0	(3,478)	(3,478)
		Disposal-accumulated			
0	0	0 amortisation	0	3,478	3,478
0	0	0 Other changes	0	0	0
		Net carrying amount at			
0	1,013	1,013 the end of the year	0	1,374	1,374

### **Note 18: Financial Instruments**

The Financial Instrument policies are outlined in the Accounting Policies in Note 1 - section 26

### Note 18.1: Financial Assets and Liabilities

The following categories of Financial Instruments are carried in the Balance Sheet:

2019/20					2020/21				
Non - cu	Non - current Current			Non - current		Curre	ent		
Investments	Debtors	Investments	Debtors	Financial Assets	Investments	Debtors	Investments	Debtors	
£'000	£'000	£'000	£'000		£'000	£'000	£'000	£'000	
0	0	0		0 Fair value through profit and loss	0	0	0	0	
0	75	0		0 Amortised cost - soft loans	0	50	0	0	
0	0	31,898	19,38	33 Amortised cost - other	0	0	35,080	19,331	
0	0	0		Fair value through other 0 comprehensive income - designated equity instruments	0	0	0	0	
0	0	0		Fair value through other comprehensive income - other	0	0	0	0	
0	75	31,898	19,38	33 Total financial assets	0	50	35,080	19,331	

2019/20					2020/21				
Non - cu	ırrent	Curre	ent		Non - cu	irrent	Curre	ent	
Borrowings	Creditors	Borrowings	Creditors	Financial liabilities	Borrowings	Creditors	Borrowings	Creditors	
£'000	£'000	£'000	£'000		£'000	£'000	£'000	£'000	
0	0	0	C	Fair value through profit and loss	0	0	0	0	
208,719	0	10,614	25,257	Amortised cost	203,331	0	6,388	27,537	
208,719	0	10,614	25,257	Total financial liabilities	203,331	0	6,388	27,537	
0	0	0	C	Non - financial liabilities	0	0	0	0	
208,719	0	10,614	25,257	' Total	203,331	0	6,388	27,537	

### Note 18.2: Financial Instruments

Income, Expense, Gains and Losses

### Note 18.3: Fair Values of Financial Assets and Liabilities

The fair values of financial assets and liabilities held by the Authority are carried in the Balance Sheet at amortised cost. The fair values can be estimated by calculating the present value of cash flows that will be generated during the remaining life of the applicable instrument. The fair values attached to borrowings often differ to their carrying amounts due to interest rate variances, in that average rates of interest on the Council's borrowings are often higher than current rates for new borrowing.

6,742	Total net gains/losses	7,235
7,637	Interest expense	7,496
(895)	Investment income/interest	(261)
	interest revenue/expenditure:	
	Net gains/losses on	
2,000		2 000
£'000		£'000
provision of services	losses	provision of services
Surplus or deficit on the	Income, expense, gains and	Surplus or deficit on the
2019/20		2020/21

2019	9/20		2020	0/21
Carrying amount	Fair value	Financial liabilities	Carrying amount	Fair value
£'000	£'000		£'000	£'000
196,470	237,431	Financial liabilities held at amortised cost - PWLB loans	191,848	232,918
10,614	10,618	Short-term borrowings at amortised cost	6,388	6,388
12,249	15,409	PFI and finance lease liabilities	11,483	15,363
219,333	263,458	Total	209,719	254,669

2019/20 R	estated**		2020	0/21
Carrying amount	Fair value	Financial assets	Carrying amount	Fair value
£'000	£'000		£'000	£'000
		Financial assets held at amortised cost-cash		
15,898	15,950	and cash equivalents	21,080	21,084
		Financial assets held at amortised cost - short-		
16,000	15,951	term investments	14,000	14,050
75	75	Long - term debtors	50	50
31,973	31,976	Total	35,130	35,184

<sup>\*\*</sup> For further details, please refer to Note 41 - Prior Period Adjustments

### Note 19: Debtors

2019/20	2020/21
Debtors	
£'000	£'000
8,292 Trade receivables	10,976
2,113 Prepayments	3,169
0 Council Tax and NNDR receivables	21,242
17,704 Other receivable amounts	24,208
28,109 Total	59,595

### Note 20: Cash and Cash Equivalents

The balance of Cash and Cash equivalents comprises the following elements:

2019/20		2020/21
Restated**	Cash and cash equivalents	
£'000		£'000
3 Ca	ash held by the authority	1
15,895 Ba	ank accounts and other cash deposits	21,079
15,898		21,080

<sup>\*\*</sup> For further details, please refer to Note 41 - Prior Period Adjustments

### Note 21: Creditors

2019/20	2020/21
Creditors	
£'000	£'000
23,291 Trade payables	25,702
6,982 Receipts in advance	9,828
7,172 Other payables	30,286
37,445 Total	65,816

### Note 22: Provisions

Current provisions	Crookham (extraction of minerals)	Business Rates provision for appeals	Other provisions	Total
	£'000	£'000	£'000	£'000
Balance at 1 April 2020	0	3,094	0	3,094
Additonal provisions made in 2020/21	0	430	0	430
Amounts used in 2020/21	0	(35)	0	(35)
Unused amounts reversed in 2020/21	0	0	0	0
Unwinding of discounting in 2020/21	0	(1,045)	0	(1,045)
Balance at 31 March 2021	0	2,444	0	2,444

Business Rates appeals are split between preceptors on a % allocation basis. The Council's precept share of the Collection Fund reduced from 74% to 49% due to the cessation of the Business Rates Pool Pilot on 31 March 2020. The impact upon the Council's Business Rates Appeals Provision was a reduction of £1,045,000.

Non-current provisions	Crookham (extraction of minerals)	Business Rates provision for appeals	Other provisions	Total	
	£'000	£'000	£'000	£'000	
Balance at 1 April 2020	9	0	66	75	
Additonal provisions made in 2020/21	0	0	0	0	
Amounts used in 2020/21	0	0	(66)	(66)	
Unused amounts reversed in 2020/21	0	0	0	0	
Unwinding of discounting in 2020/21	0	0	0	0	
Balance at 31 March 2021	9	0	0	9	

### Note 23: Usable reserves

Movements in the Council's usable reserves are detailed in the Movement in Reserves Statement.

### Note 24: Unusable Reserves

2019/20	2020/21		
Unusable Reserves			
£'000	£'000		
182,830 Revaluation Reserve	180,138		
139,828 Capital Adjustment Account	155,377		
(293,143) Pension Reserve	(420,381)		
(7,363) Collection Fund Adjustment Account	(23,122)		
0 Dedicated Schools Grant (DSG) Adjustment Account	1,461		
(3,620) Accumulated Absences Account	(5,165)		
18,532 Total Unusable Reserves	(111,692)		

The Council holds no unusable Financial Instruments Reserves as all applicable balances are short-term in nature, and none meet the definition of a Reserve.

#### Note 24.1: Revaluation Reserve

The Revaluation Reserve contains the gains made by the Authority arising from increases in the value of its Property, Plant and Equipment (and intangible assets). The balance is reduced when assets with accumulated gains are:

- revalued downwards or impaired and gains are lost
- used in the provision of services and the gains are consumed through depreciation, or
- disposed of and the gains are realised.

The Reserve contains only revaluation gains accumulated since 1 April 2007, the date that the Reserve was created. Accumulated gains arising before that date are consolidated into the Balance Sheet on the Capital Adjustment Account.

2019/20		2020/21
	Revaluation Reserve	
£'000		£'000
	Balance at 1 April	182,830
72,238	Upward revaluation of assets	3,245
	Downward revaluation of assets and impairment losses	
	not charged to the surplus/deficit on the provision of	
(53,468)	services	(1,734
	Surplus or deficit on the revaluation of non-current	
	assets not posted to the surplus/deficit on the provision	
18,770	of services	1,511
6	Assets held for sale	(
	Diffference between fair value depreciation and	
(2,132)	historical cost depreciation	(1,722
(953)	Accumulated losses on assets sold or scrapped	(2,481
(3,079)	Amount written off to the capital account	(4,203
182,830	Balance at 31 March	180,138

### Note 24.2: Capital Adjustment Account

The Capital Adjustment Account absorbs the timing differences arising from the different arrangements for accounting for the consumption of non-current assets and for financing the acquisition, construction or enhancement of those assets under statutory provisions. The account is debited with the cost of acquisition, construction or enhancement as depreciation, impairment losses and amortisations are charged to the Comprehensive Income and Expenditure Statement (with reconciling postings from the Revaluation Reserve to convert fair value figures to a historical cost basis). The account is credited with the amounts set aside by the Authority as finance for the costs of acquisition, construction and enhancement. The account contains accumulated gains and losses on Investment Properties and gains recognised on donated assets that have yet to be consumed by the Authority. The Account also contains revaluation gains accumulated on Property, Plant and Equipment before 1 April 2007, the date that the Revaluation Reserve was created to hold such gains. Note 8 provides details of the source of all transactions posted to the account, apart from those involving the Revaluation Reserve.

2019/20		2020/21
	Capital Adjustment Account	
£'000		£'000
136,495	Balance at 31 March	139,828
(4,594)	Restatement	0
131,901	Restated balance as at 1 April	0
	Reversal of items relating to capital expenditure debited or credited to the Comprehensive Income and Expenditure Statement:	
(13,037)	Charges for depreciation and impairment of non-current assets	(11,976)
305	Revaluation (gains)/losses on property, plant and equipment	(1,435)
(316)	Amortisation of intangible assets	(314)
(11,585)	Revenue Expenditure Funded from Capital Under Statute (REFCUS)	(6,954)
(2,606)	Non - current assets written off on disposal or sale as part of the gain/loss on disposal to the Comprehensive Income and Expenditure Statement	(2,270)
(27,239)		(22,949)
		,
2,132	Adjusting amounts written out of the Revaluation Reserve	1,722
2,132	Net written out amount of the cost of non-current assets consumed in the year	1,722
	Capital financing applied in the year:	
30 340	Application of grants to capital financing from the Capital Grants Unapplied Account	29,693
32,342	Statutory provision for the financing of capital investment charged	29,093
7,429	against the General Fund	7,360
39,771	-	37,053
,		•
	Movements in the market value of Investment Properties debited or	
(6,737)	credited to the Comprehensive Income and Expenditure Statement	(277)
139,828	Balance at 31 March	155,377

# Note 24.3: Collection Fund Adjustment Account

The Collection Fund Adjustment Account manages the differences arising from the recognition of council tax and Business rates income in the Comprehensive Income and Expenditure Statement as it falls due from council tax payers and business rate payers compared with the statutory arrangements for paying across amounts to the General Fund from the Collection Fund.

019/20	2020/21
Collection Fund Adjustment Account	
E'000	£'000
(1,834) Council Tax - balance at 1 April	(2,025)
(1,504) Soundi Tax - Salance at 1 April	(2,020)
Amount by which Council Tax income credited to the Comprehensive Income and	i
Expenditure Statement is different from Council Tax income calculated for the	
(191) year in accordance with statutory requirements	561
(2,025) Council Tax - balance at 31 March	(1,464)
	(= 000)
(3,831) Business Rates - balance at 1 April	(5,338)
Amount by which Business Rates income credited to the Comprehensive Income	
and Expenditure Statement is different from Business Rates income calculated	
(1,507) for the year in accordance with statutory requirements	(16,320)
(5,338) Business Rates - balance at 31 March	(21,658)
(7,363) Collection Fund balance at 31 March	(23,122)

### Note 24.4: Accumulated Absences Account

The Accumulated Absences Account absorbs the differences that would otherwise arise on the General Fund Balance from accruing for compensated absences earned but not taken in the year, eg annual leave entitlement carried forward at 31 March. Statutory arrangements require that the impact on the General Fund Balance is neutralised by transfers to or from the Account.

(4,122) Balance at 1 April  Amount by which officers' remuneration charged to the Comprehensive Income and Expenditure Statement on the accruals basis is different from remuneration	)/21	2020	2019/20
(4,122) Balance at 1 April  Amount by which officers' remuneration charged to the Comprehensive Income and Expenditure Statement on the accruals basis is different from remuneration			
Amount by which officers' remuneration charged to the Comprehensive Income and Expenditure Statement on the accruals basis is different from remuneration	'000	£'	£'000
Amount by which officers' remuneration charged to the Comprehensive Income and Expenditure Statement on the accruals basis is different from remuneration			
and Expenditure Statement on the accruals basis is different from remuneration	(3,620)		(4,122)
and Expenditure Statement on the accruals basis is different from remuneration			
502 chargeable in the year in accordance with statutory requirements (			
	(1,545)		502
(3,620) Balance at 31 March	(5,165)		(3,620)

#### Note 24.5: Pension Reserve

The Pension Reserve absorbs the timing differences arising from the different arrangements for accounting for postemployment benefits and for funding benefits in accordance with statutory provisions. The Authority accounts for postemployment benefits in the Comprehensive Income and Expenditure Statement as the benefits are earned by employees accruing years of service, updating the liabilities recognised to reflect inflation, changing assumptions and investment returns on any resources set aside to meet the costs. However, statutory accounting arrangements require benefits earned to be financed as the Authority makes employer contributions to pension funds or eventually pays any pensions for which it is directly responsible. The debit balance on the Pension Reserve therefore shows a substantial shortfall in the benefits earned by past and current employees and the resources that the Authority has set aside to meet them. The statutory arrangements will ensure that funding will have been set aside by the time the benefits come to be paid. An additional Employer contribution of £4.1m was paid to the Pension Fund during the year to reduce the liability.

2019/20		2020/21
	Pension Reserve	
£'000		£'000
(316,509)	Balance at 1 April	(293,143)
38,542	Remeasurement of the net defined benefit liability	(113,125)
	Reversal of items relating to retirement benefits debited or	
	credited to the surplus or deficit on the provision of services in the	
(29,334)	Comprehensive Income and Expenditure Statement	(28,867)
	Employer's pension contributions and direct payments to the	
14,158	pensioners payable in the year	14,754
(293,143)	Balance at 31 March	(420,381)

# Note 24.6: Dedicated Schools Grant (DSG) Adjustment Account

The Dedicated Schools Grant Adjustment Account houses the accumulated deficit on the Council's deployment of Dedicated Schools Grant as at 31 March 2021, with statutory accounting arrangements requiring an in-year transfer from the General Fund.

# Note 25: Cash flow statement - operating activities

The cashflows for operating activities include the following items:

2019/20		2020/21
	Dedicated Schools Grant (DSG) Adjustment Account	
£'000		£'000
	0 Balance at 1 April	0
	Accumulated deficit arising from the deployment of Dedicated	
	0 Schools Grant (DSG)	1,461
	0 Balance at 31 March	1,461

2019/20	2020/21
Cash flow statement - operating activities	
£'000	£'000
(895) Interest received	(261)
7,637 Interest paid	7,496
6,742	7,235
Surplus or deficit on the provision of services for non -	
cash movements	
13,037 Depreciation	11,976
(305) Impairment	(152)
316 Amortisation	314
615 Increase in creditors	32,119
(3,388) Increase in debtors	(31,486)
(4) Decrease/(increase) in inventories	1
15,176 Movement in pension liability	14,113
Other non - cash items charged to the net surplus or deficit on	
7,647 the provision of services	1,145
33,094 Total non-cash movements	28,030

# Note 26: Cash flow statement - investing activities

The surplus or deficit on the provision of services has been adjusted for the following items that are investing activities:

2019/20		2020/21
Restated**	Cash flow statement - investing activities	
£'000		£'000
	Purchase of property, plant and equipment,	
(26,834)	investment properties and intangible assets	(30,265)
(47)	Other payments for investing activities	(18)
	Proceeds from the sale of property, plant and	
	equipment, investment properties and intangible	
0	assets	4,717
10,055	Other receipts from investing activities	2,043
(16,826)	Net cash flows from investing activities	(23,523)

<sup>\*\*</sup> For further details, please refer to Note 41 - Prior Period Adjustments

# Note 27: Cash flow statement - financing activities

The surplus or deficit on the provision of services has been adjusted for the following items that are financing activities:

2019/20		2020/21
	Cash flow statement - financing activities	
£'000		£'000
	Cash receipts of short-term borrowings and long-	
19,230	term borrowings	7,388
	Cash payments for the reduction of outstanding	
	liabilities relating to finance leases and on-balance-	
(682)	sheet PFI contracts	(722)
	Repayments of short-term borrowings and long-term	
(21,764)	borrrowings	(16,236)
4,336	Other payments for financing activities	0
1,120	Net cash flows from financing activities	(9,570)

The primary change within net cash flows from financing activities in 2020/21 relates to the Council's reduction in short-term borrowing and long-term borrowing amounts during the financial year.

## Note 28: Pooled Budgets

The pooled budget for Berkshire Community
Equipment was established on 1 April 2012
under Section 31 of the Health Act 1999. A
Section 75 agreement exists between the six
Unitary Authorities in Berkshire and the two NHS
Clinical Commissioning Groups covering the
same geographical area. The pooled budget
arrangement is administered by the lead
authority, West Berkshire Council, on behalf of the
partnership. The aim of the partnership is, through
their collective purchasing power, to ensure costeffective service delivery for the population of
Berkshire.

The Better Care Fund (BCF) was established in 2015 as a pooled budget under Section 75 of the 2006 National Health Service Act. It is a programme spanning both the NHS and local government which seeks to provide an integrated health and social care service. The Council entered into a Section 75 agreement with NHS Berkshire West Clinical Commissioning Group to comply with the requirements of the Better Care Fund (BCF), the aims and benefits of which include:

- 1. Improving the quality and efficiency of Health and Social Care Services.
- Meeting the National Conditions set by NHS England and Local Objectives.
- 3. Making more effective use of resources through the establishment and maintenance of a pooled fund for revenue expenditure on the services.

2019/20		2020/21
	Berkshire Community Equipment Service	
£'000	• • •	£'000
Fı	Inding provided to the pooled budget:	
(1,032) W	est Berkshire	(1,019
(6,034) Be	erkshire Clinical Commissioning Groups	(6,278
(2,787) Ot	her unitary authorities	(3,260)
(177) Ot	her (limited/CIC)	(139)
(10,030) To	otal income	(10,696)
Ev	spenditure met from the pooled budget:	
	est Berkshire	1,019
,	erkshire Clinical Commissioning Groups	6,278
	her unitary authorities	3,260
	her (limited/CIC)	139
	otal expenditure	10,696
2019/20		2020/21
	Better Care Fund (Revenue)	
£'000		CIOOO
		£'000
		£'000
	inding provided to the pooled budget:	
(5,529) NI	HS Berkshire West CCG	(6,150)
(5,529) NI		
(5,529) Ni (5,529) <b>Tc</b>	HS Berkshire West CCG	(6,150)
(5,529) Ni (5,529) <b>Tc</b>	HS Berkshire West CCG	(6,150)
(5,529) NI (5,529) To	HS Berkshire West CCG	(6,150)
(5,529) Ni (5,529) To	AS Berkshire West CCG stal income spenditure met from the pooled budget:	(6,150)
(5,529) Ni (5,529) To Ex W 637 Pt	AS Berkshire West CCG  Intal income  Rependiture met from the pooled budget:  est Berkshire:	(6,150) (6,150) 781
(5,529) Ni (5,529) To Ex W 637 Ph 412 Me	AS Berkshire West CCG  Intal income  Expenditure met from the pooled budget:  Lest Berkshire:  Lest Support	(6,150 (6,150 781 639
(5,529) Ni (5,529) To Ex W 637 Ph 412 Mo 2,116 Le	AS Berkshire West CCG  Intal income  Expenditure met from the pooled budget:  Lest Berkshire:  Lest Support  Lemory & Cognition Support	(6,150) (6,150) 781 639 2,059
(5,529) Ni (5,529) To W 637 Pr 412 Mr 2,116 Le 685 Ca	AS Berkshire West CCG  Atal income  Expenditure met from the pooled budget:  Lest Berkshire:  Lest Support  Lemory & Cognition Support  Lemory Disabilities Support	(6,150) (6,150)
(5,529) Ni (5,529) To W 637 Pi 412 Mi 2,116 Le 685 Ca 1,538 Re 141 Oi	AS Berkshire West CCG  Interpretation of the pooled budget:  Lest Berkshire:  Assical Support  Lemory & Cognition Support  Learning Disabilities Support  Learning Disabilities Support  Learner Support  Learner Support  Learner Support  Learner Support  Learner Support  Learner Support	(6,150) (6,150) 781 639 2,059 667

## Note 29: Members Allowances

The Authority paid the following amounts to Members of the Authority during the year:

	2019/20	2	020/21
Members' Allowances			
	£'000		£'000
Salaries		479	485
Car allowances		16	2
Employees'/members' expenses		1	0
Total		496	487

## Note 30.1: Officer Remuneration

The remuneration paid to the Authority's senior officers was as follows:

Executive Remuneration		Note	Salary, fees and allowances	Bonuses	Benefits in kind	Pension contributions	Total
Chief Executive (Nick Carter)	2019/20 2020/21		146,599 153.988	0	0	31,860 33,522	178,459 187.510
Executive Director - People	2019/20 2020/21	*	110,551 129,465	0	374 120	24,874 29,130	135,799 158,715
Executive Director - Place	2019/20 2020/21	**	114,841 122,529	0	0	24,939 27,569	139,780 150,098
Executive Director - Resources	2019/20 2020/21	***	69,017 127,410	0	0	15,529 28,667	84,546 156,077
Head of Education	2019/20 2020/21	***	89,591 90,533	0	0	19,371 19,582	108,962 110,115
Service Director - Strategy and Governance	2019/20 2020/21	****	79,951 90,420	0	0	17,989 20,345	97,940 110,765

#### Notes:

<sup>\*</sup> employment commenced 13 May 2019

<sup>\*\*</sup> new postholder commenced employment 1 January 2021, role held by previous occupant to 31 December 2020
\*\*\* employment commenced 9 September 2019

<sup>\*\*\*\*</sup> cessation of temporary acting-up payments on 12 May 2019

<sup>\*\*\*\*\*\*</sup> post re-graded, was formerly Head of Legal and Strategic Support

## Note 30.2: Officer Remuneration

The Authority's employees receiving more than £50k remuneration for the year (excluding Employer's pension contributions) were paid the following amounts:

201	9/20		2020/2	1
Council employees	School employees	Remuneration band	Council employees	School employees
		£		
44	37	50,000 - 54,999	38	46
18	27	55,000 - 59,999	33	26
19	14	60,000 - 64,999	22	19
13	12	65,000 - 69,999	12	12
4	9	70,000 - 74,999	11	11
4	2	75,000 - 79,999	1	4
1	1	80,000 - 84,999	0	1
5	3	85,000 - 89,999	2	2
0	0	90,000 - 94,999	10	3
0	1	95,000 - 99,999	0	0
1	2	100,000 - 104,999	1	2
0	2	105,000 - 109,999	0	1
2	0	110,000 - 114,999	0	2
0	0	115,000 - 119,999	0	0
0	0	120,000 - 124,999	0	0
0	0	125,000 - 129,999	2	0
0	0	130,000 - 134,999	0	0
0	0	135,000 - 139,999	0	0
1	0	140,000 - 144,999	0	0
0	0	145,000 - 149,999	0	0
0	0	150,000 - 154,999	1	0

For completeness, the Council's senior officers (disclosed in Note 30.1) have been included within the employee totals for each financial year.

## Note 30.3: Exit Packages

The numbers of exit packages with total cost per band and total cost of the compulsory and other redundancies are set out in the table below:

	2019	/20	2020/21					
(b) Number of compulsory redundancies	(c) Number of other departures agreed	(d) Total number of exit packages by cost band [(b) + (c)]	(e) Total cost of exit packages in each band	(a) Exit package cost band (including special payments)	(b) Number of compulsory redundancies	(c) Number of other departures agreed	(d) Total number of exit packages by cost band [(b) + (c)]	(e) Total cost of exit packages in each band
			£'000	£				£'000
				Council employees				
4				0 - 20,000	0			23
3	•	-		20,001 - 40,000	0	-	0	0
2	~			40,001 - 60,000	0		0	0
0	0	0		60,001 - 80,000	0	0	0	0
0	~			80,001 - 100,000	0		0	0
0				100,001 - 150,000	0		0	0
9	6	15	250	Total	0	3	3	23
				0.1				
				School employees			•	
3	-			0 - 20,000	3		6	23
0	~			20,001 - 40,000	0		0	0
0	0	~		40,001 - 60,000	0	-	0	0
0				60,001 - 80,000	0		0	0
0	0			80,001 - 100,000	0		0	0
0				100,001 - 150,000	0		0	0
3	6	9	69	Total	3	3	6	23

### Note 31: External audit costs

The Authority has incurred the following costs in relation to the audit of the Statement of Accounts, certification of grant claims and statutory inspections and non-audit services provided by the Authority's external auditor (Grant Thornton) and KPMG:

	2019/20	2020/21
External audit costs		
	£'000	£'000
Fees payable to Grant Thornton with regard to external audit		
services carried out by the appointed auditor for the year	139	147
Fees payable to KPMG in respect of grant claims and returns for		
the year	10	12
Fees payable to Grant Thornton in respect of teachers' pension		
for the year	3	7
Refund from Public Sector Audit Appointments	(9)	0
Total	143	166

Additional charges relating to the 2019/20 audit amounted to £35k, and a provision for the same amount was accounted for in respect of additional 2020/21 audit costs.

## Note 32: Disclosure of deployment of Dedicated Schools Grant

The Authority's expenditure on schools is funded primarily by grant monies provided by the Education Funding Agency, the Dedicated Schools Grant (DSG). The DSG allocation is largely based on the number of pupils recorded in the previous October school census. An element of DSG is recouped by the Department to fund academy schools in the Authority's area. DSG is ringfenced and can only be applied to meet expenditure properly included in the Schools Budget, as defined in the School and Early Years Finance (England) Regulations 2018.

The Schools Budget includes elements for a range of educational services provided on an authority-wide basis (mainly for children educated out of maintained school settings including special needs placements) and for the Individual Schools Budget (ISB), which is divided into a budget share for each maintained primary and secondary school.

Details of the deployment of DSG received for 2020/21 is as follows:

		2020/21	
	Central expenditure	Individual Schools Budget	Total
	£'000	£'000	£'000
Final DSG for 2020/21 before academy and high needs recoupment			138,191
Academy and high needs figure recouped for 2020/21			(41,154)
Total DSG after academy and high needs recoupment for		_	, , ,
2020/21			97,037
Plus: Brought forward from 2019/20			(1,691)
Agreed initial budgeted distribution in 2020/21	16,670	78,676	95,346
In-year adjustments	112	0	112
Final budget distribution for 2020/21	16,782	78,676	95,458
Less: Actual central expenditure	(18,511)	0	(18,511)
Less: Actual ISB deployed to schools	0	(78,408)	(78,408)
Carried forward to 2021/22	(1,729)	268	(1,461)

## Note 33.1: Grant Income

The Authority credited the following grants and contributions to the Comprehensive Income and Expenditure Statement:

2019/20		2020/21
	Grants credited to taxation and non-specific grant income	
£'000		£'000
	Non-de-classed accommond and to	
	Non-ring fenced government grants	
	Adult Social Care Support grant	2,630
2,395	New Homes Bonus	1,820
71	Community Safety grant	71
0	Collection Fund Section 31 grants	24,352
0	Covid-19 grants	9,133
0	Home to School Transport grant	75
78	Other	19
3,400	Total non-ringfenced government grants	38,100
	Capital grants	
9,700	Section 106 contributions	964
0	Community Infrastructure Levy (CIL)	7,086
19,403	Capital grants and contributions	29,532
29,103	Total capital grants	37,582

2019/20		2020/21
	Contributions, reimbursements and donations from	
	government credited to services	
£'000		£'000
94,041	Dedicated Schools Grant (DSG)	96,919
1,572		2,787
28,482	,	26,621
	Learning Support Council, Skills and Education Funding	
11,441	Agencies	11,760
5,698	Public Health	5,905
3,220	Covid-19 grant funding	11,995
2,312	Private Finance Initiative (PFI)	2,313
69	Improved Better Care Fund*	636
501	Winter Funding*	0
353	Housing Benefit Administration	371
1,601	Unaccompanied Asylum Seekers	729
215	Rough Sleeping Initiative	483
404	Independent Living Fund	404
164	Troubled Families	329
1,495	Other specific government grants	2,319
151,568	Total government grants credited to services	163,571

<sup>\*</sup>Improved Better Care Fund and Winter Funding were merged in 2020/21

## Note 33.2: Grant Income

2019/20	2020/21
Restated** Grant receipts in advance - current liabilities	
£'000	£'000
Grant receipts in advance (capital grants)	
(3,960) LEP (Local Enterprise Partnership)	(119)
(1,081) Homes and Communities Agency (HCA)	(1,081)
(666) Section 106 developer contributions	(666)
(428) Section 278	(428)
(9) DEFRA	(2,166)
Local Transport Capital Funding	(718)
(6,144) Total grant receipts in advance (capital grants)	(5,178)
Grant receipts in advance (revenue grants)	
0 Covid-19 Local Restrictions grants	(2,716)
(128) Adult Skills and Community Learning	(176)
Better Care Fund	(434)
(213) Improved Better Care Fund	(360)
Public Protection Partnership	(355)
National Leisure Recovery Fund	(302)
(87) Early Years Funding	0
(8) Universal Infant Free School Meals grant	(20)
(158) School Improvement (including Phonics)	0
0 Other Covid-19 grants	(491)
(340) Other non-Covid-19 grants	(797)
(934) Total grant receipts in advance (revenue grants)	(5,651)

2019/20	2020/21
Restated** Grant receipts in advance - long-term liabilities	
£'000	£'000
Grant receipts in advance (capital grants)	
(6,823) Section 106 developer contributions	(6,864)
(126) Invest to Save	(126)
(6,949) Total grant receipts in advance (capital grants)	(6,990)

<sup>\*\*</sup> For further details, please refer to Note 41 - Prior Period Adjustments

## Note 34: Related parties

The Authority is required to disclose material transactions with related parties – bodies or individuals that have the potential to control or influence the Authority or to be controlled or influenced by the Authority. Disclosure of these transactions allows readers to assess the extent to which the Authority might have been constrained in its ability to operate independently or might have secured the ability to limit another party's ability to bargain freely with the Authority.

2019/20		2020/21
	Related parties	
£'000		£'000
56 Corn Exchange Th	eatre Trust	0
0 Mary Hare School		290
400 Parkwood Leisure		1,312
52 ReadiBus		0
144 Volunteer Centre (	West Berkshire)	141
0 St Bartholomew's S	School	77
167 NHS Berkshire We	est CCG	348
819 Total		2,168

# Note 35: Capital expenditure financing

The total amount of capital expenditure incurred in the year is shown in this table (including the value of assets acquired under finance leases), together with the resources that have been used to finance it. Where capital expenditure is to be financed in future years by charges to revenue as assets are used by the Authority, this expenditure results in an increase in the Capital Financing Requirement (CFR), a measure of the capital expenditure incurred historically by the Authority that has yet to be financed.

2019/20	2020/21
Capital expenditure financing	
£'000	£'000
240,120 Opening capital financing requirement	239,868
Capital investment	
25,450 Property, plant and equipment and Infrastructure Assets	26,396
196 Investment properties	22
289 Intangible assets	675
11,585 Revenue Expenditure Funded from Capital Under Statute (REFCUS)	6,954
2,000 Assets under construction	3,172
Sources of finance	
(32,269) Government grants and other contributions	(29,693)
(34) Sums set aside from revenue	0
(40) Direct revenue contributions	0
(7,429) Minimum Revenue Provision (MRP)	(7,360)
239,868 Closing capital financing requirement	240,034
Explanation of movements in the year:	
Increase in underlying need to borrow (supported by government financial	
0 assistance)	0
Increase in underlying need to borrow (unsupported by government financial	7.500
7,177 assistance)	7,526
(7,429) Statutory provision for repayment of debt (MRP)	(7,360)
0 Assets acquired under PFI contracts	0
(252) Total	166

## Note 36.1: Authority as lessor - Operating leases

The Council is a lessor for a number of operating leases, with the majority relating to land and buildings assets.

The following table represents the minimum lease instalments receivable:

Prior Period Adjustment	2019/20 as previously stated £'000	2019/20 Adjustment £'000	2019/20 Restated £'000	2020/21 £'000
Not later than one year	3,283	0	3,283	3,212
Later than one year and not later than five years	11,483	1,115	12,598	12,460
Later than five years	21,752	16,645	38,397	35,298
	36,518	17,760	54,278	50,970

The amounts disclosed for 2019/2020 have been restated to present gross sums in respect of lease instalments receivable within the 'Later than one year and not later than five years' and 'Later than five years' categories. Net amounts (applying a discount rate) had previously been disclosed for these categories. The reporting of gross sums for all amounts in respect of both financial years is consistent with CIPFA Code requirements.

## Note 36.2: Authority as a lessee - Operating leases

The Council has a number of operating leases relating to land, buildings, vehicles and office equipment. The land and buildings include social care facilities, schools and playing fields.

The following table represents the minimum lease instalments payable:

2019/20	2020/21
£'000	£'000
477 Not later than one year	520
1,330 Later than one year and not later than five years	1,837
1,866 Later than five years	2,003
3,673	4,360

The expenditure charged to the relevant Directorate lines in the Comprehensive Income and Expenditure Statement during the year in relation to these leases was:

2019/20	2020/21
£'000	£'000
1,398 Minimum lease payments	1,589
Contingent rents	0
1,398	1,589

## Note 37.1: Private Finance Initiatives (PFI) and similar contracts - payments

The Council entered into a PFI contract with Veolia ES West Berkshire Ltd in March 2008 for the provision of waste collection and disposal services. The contract included provision of an Integrated Waste Management Facility (IWMF), built on Council owned land at Padworth Sidings. This £25.97m facility opened on 19 October 2011, and is recognised as both an asset and liability in the Balance Sheet. However, whilst capital repayments actually commenced from 1 April 2013 notional capital payments have been spread over the 21 years from the month of opening to the end of the PFI contract on 30 September 2032.

The future payment stream is estimated as follows:

	Payment for services £'000	Reimbursement of capital expenditure £'000	Interest £'000	Total £'000
Payable in 2021/22	17,277	766	748	18,791
Payable within two to five years	73,765	3,562	2,494	79,821
Payable within six to ten years	104,277	5,821	1,748	111,846
Payable within eleven to fifteen years	33,400	2,100	171	35,671
Total	228,719	12,249	5,161	246,129

## Note 37.2: Private Finance Initiatives (PFI) and similar contracts - liability

The payments have been calculated to compensate Veolia for the fair value of the services provided, the capital expenditure incurred and interest payable. The capital asset movement recognised by WBC with and the associated outstanding PFI liability for capital expenditure incurred by Veolia is as follows. At the end of the contract the IWMF will revert, at no residual cost, back to the Council.

The liability outstanding to be paid to the contractor for capital expenditure incurred is as follows:

	2019/20	2020/21
	£'000	£'000
	2 000	2000
Balance outstanding at start of year	13,651	12,971
Payments made during the year	(680)	(722)
Balance outstanding at end of year	12,971	12,249

## Note 38.1: Pension Fund liability recognised in the Balance Sheet

2019/20		2020/21
Local Government Pension Scheme	Pension liability recognised in the Balance Sheet	Local Government Pension Scheme
£'000		£'000
	Present value of defined benefit obligation	728,769
(268,419)	Fair value of Fund assets (bid value)	(316,294)
285,591	Deficit	412,475
7,552	Present value of unfunded obligation	7,906
293,143	Net defined benefit liability	420,381

2019/20		2020/21
Local Government Pension Scheme	Reconciliation of opening and closing balances of the fair value of Fund assets	Local Government Pension Scheme
£'000		£'000
289,580	Opening fair value of Fund assets	268,419
6,948	Interest on assets	6,442
(11,166)	Return on assets less interest	28,222
(16,608)	Other actuarial gains/(losses)	10,754
(172)	Administrative expenses	(163)
14,158	Contributions by employer including unfunded	14,754
3,970	Contributions by scheme participants and other employers	4,148
(17,826)	Estimated benefits paid plus unfunded net of transfers in	(16,282)
(465)	Settlement prices paid	0
268,419	Closing fair value of Fund assets	316,294

## Note 38.2: Asset and benefit obligation reconciliation

2019/20		2020/21
Funded liabilities:		Funded liabilities:
Local Government	Reconciliation of opening and closing balances of the present value of	Local Government
Pension Scheme	the defined benefit obligation	Pension Scheme

£'000	£'000
606,089 Opening defined benefit obligation	561,562
23,361 Current service cost	22,091
14,353 Interest cost	13,055
(58,662) Change in financial assumptions	165,934
(7,330) Change in demographic assumptions	(6,269)
(324) Experience gain on defined benefit obligation	(7,564)
(2,093) Liabilities extinguished on settlements	0
(17,310) Estimated benefits paid net of transfers in	(15,784)
24 Past service costs, including curtailments	C
3,970 Contributions by Scheme participants and other employers	4,148
(516) Unfunded pension payments	(498)
561,562 Closing defined benefit obligation	736,675

## Note 38.3: Fair Value of Scheme Assets

2019/20	2020/21
Asset breakdown	
£'000	£'000
154,041 Equities	192,059
25,394 Other bonds	50,598
37,484 Property	38,360
27,820 Cash	14,133
11,491 Target Return Portfolio	12,734
1,608 Commodities	0
22,365 Infrastructure	25,320
(11,784) Longevity Insurance	(16,910)
268,419 Total	316,294

# Note 38.4: Defined benefit pension schemes - Key Assumptions

2019/20 Funded liabilities: Local Government Pension Scheme	Assumed life expectancy from age 65 (years)	2020/21 Funded liabilities: Local Government Pension Scheme
Retir	ing today:	
21.5 Males	s	21.2
24.1 Fema	ales	23.9
Retir	ing in 20 years:	
22.9 Males	S	22.5
25.5 Fema	ales	25.4
Finar	ncial assumptions:	
2.35% Disco	ount rate	2.00%
1.90% Pens	ion increases	2.85%
2.90% Salar	y increases	3.85%

## Note 38.5: Sensitivity Analysis

Canalitivity analysis	C000-	C000-	C000-
Sensitivity analysis	£000s	£000s	£000s
Adjustment to discount rate	+0.1%	0.0%	-0.1%
Present value of total obligation	721,774	736,675	751,900
Projected service cost	30,336	31,205	32,098
Adjustment to long term salary increase	+0.1%	0.0%	-0.1%
Present value of total obligation	737,888	736,675	735,472
Projected service cost	31,222	31,205	31,188
Adjustment to pension increases and deferred revaluation	+0.1%	0.0%	-0.1%
Present value of total obligation	750,545	736,675	723,084
Projected service cost	32,087	31,205	30,344
Adjustment to life expectancy assumptions	+1 Year	None	-1 Year
Present value of total obligation	769,011	736,675	705,747
Projected service cost	32,546	31,205	29,914

## Note 39.1: Nature and Extent of Risks arising from Financial Instruments

#### Risk

The Council's borrowing and investment activities expose it to a variety of financial risks. The key risks are: Credit risk – the possibility that other parties might fail to pay amounts due to the Council; Liquidity risk – the possibility that the Council might not have funds available to meet its commitments to make payments; Market risk - the possibility that financial loss might arise for the Council as a result of changes in financial markets such as interest rates and stock market movements.

The Covid-19 pandemic has continued to impact global financial markets during 2020/21. The Council's basic categories of risk remain unchanged but the significance of these risks has been influenced considerably by the pandemic.

### The Council's overall procedures for managing risk

The Council's overall risk procedures focus on the unpredictability of financial markets and implementing restrictions to mitigate those risks. The procedures for managing risk are defined within a legal framework based on the Local Government Act 2003 and associated regulations. These procedures require the Council to comply with the CIPFA Prudential Code (2017), the Treasury Management in the public services Code of Practice and investment guidance issue through the Act. Overall, these procedures require the Council to manage risk in the following ways:

By formally adopting the requirements of CIPFA Treasury Management in the public services Code of Practice:

By the adoption of a treasury policy statement and treasury management clauses within its financial regulations/standing orders/constitution;

By approving annually in advance prudential and treasury indicators for the following 3 years limiting:

The Council's overall borrowing:

The maximum and minimum exposures to fixed and variable rates;

The maximum and minimum exposures to the maturity structure of debt;

The maximum annual exposures to investments maturing beyond a year;

By approving an Investment Strategy for the next year setting out criteria for both investing and selecting investment counterparties in compliance with Government guidance.

Performance against these indicators is forecast at or before the start of the new financial year as part of the Annual Treasury Management Strategy which outlines the detailed approach to managing risk in relation to the Council's financial instrument exposure. The Treasury Management Strategy for 2021/22 was approved by Council on 2 March 2021 and is available on the Council's website.

Actual performance is also reported to the Council Executive in November or December each year (the mid-year position) and in September (the final position at the end of the financial year).

#### Credit risk

Credit risk arises mainly from the investment of surplus funds with banks, building societies and other local authorities as well as credit exposures to the Council's customers. The Council's investment strategy aims to minimise credit risk by ensuring that funds are only invested with financial institutions which meet minimum criteria for credit worthiness. This is measured either with reference to a recognised national credit rating agency or, in the case of building societies, to the size of their asset base. The strategy also imposes maximum sums which can be invested with financial institutions within each category (a maximum of £5 million with institutions) and states that fixed term deposits should not normally be for longer than one year.

Allowances for impairment losses have been determined for amortised cost assets, applying the expected credit losses model. Changes in loss allowances (including any balances at the date of derecognition of an asset) are debited/credited to the Financing and Investment Income and Expenditure line in the Comprehensive Income and Expenditure Statement.

The Council's treasury management advice specialist is Arlingclose. The Council reviews the established investment strategy on an ongoing basis to reflect advice provided by Arlingclose in relation to the credit risk presented by different types of financial institution and alternative financial instruments. This is a key requirement in light of the continuance of the Covid-19 pandemic which has caused significant drops in interest rates and affected the credit risk of many financial institutions.

## Note 39.2: Nature and Extent of Risk - Financial Instruments

			2020/21
Interest rate risk			
			£'000
Increase in interest payable on variable rate borrowings			0
Increase in interest receivable on variable rate investments			329
Increase in government grant receivable for financing costs			020
Impact on surplus or deficit on provision of services			329
Decrease in fair value of fixed rate investment assets			<b>32</b> 3
Impact on other comprehensive income and expenditure			329
Decrease in fair value of fixed borrowings liabilities (no impact on the surplus or			
deficit on the provision of services or other comprehensive income and			(37,625)
expenditure)			(37,023)
Credit risk exposure:		Gross ca	rrying amount
Credit risk exposure	Credit risk rating	Long- term	Short-term
		£'000	£'000
12 month expected credit losses	AAAmmf	0	8,201
TE MONIN OXPOSICA GIOGRA ISOCOCI	A+	0	12,879
	AA-	0	0
	Unrated Building Societies	0	0
	Unrated Local Authorities	0	14,000
Total 12 month expected credit losses		0	35,080
Significant increase in credit risk since initial recognition	N/A	0	0
Credit-impaired at 31 March	N/A	0	0
Simplified approach	N/A	0	0
Total investments		0	35.080

### **Liquidity Risk**

A detailed cashflow forecast is maintained to ensure that funds are available to meet the Council's outgoings on a day-to-day basis. The Council is also able to borrow funds on a short-term basis from other local authorities to cover any day to day cash flow needs. The Council is also able to borrow on a longer term basis from the Public Works Loans Board (PWLB) for the purpose of financing the construction, acquisition or improvement of capital assets. The timing of long-term borrowing is planned to align with cashflow needs.

### **Borrowings**

Since 2006, the Council's borrowing strategy has been to finance capital expenditure on operational assets through annuity loans over a period which relates to the estimated useful life of the asset. This means that loans should be repaid in full when the assets financed reach the end of their useful life and that a significant proportion of borrowing does not mature for repayment at any one time. This approach has helped to minimise the Council's risk of being unable to raise finance to meets its commitments.

The Council will continue to review the established borrowing strategy during 2021/22, with assistance from Arlingclose, to determine whether it is possible to make savings in borrowing costs by borrowing over different periods and potentially from different lenders without significantly increasing the Council's exposure to liquidity and market risks.

### Liquidity risk:

2019/20		2020/21
	Liquidity risk	
£'000		£'000
10,614	Less than one year	6,388
6,193	Between one and two years	5,770
16,597	Between two and five years	16,908
185,929	More than five years	180,653
219,333	Total liquidity risk	209,719

#### **Market Risk**

The Council's borrowing strategy aims to eliminate the risk of exposure to future increases in interest rates by undertaking most short-term and long-term borrowing at fixed rates of interest. This approach could theoretically prevent the Council from benefitting from future decreases in interest rates. However, this is not a significant risk in the current climate of very low interest rates, and this policy enables the Council to allow for future payments of interest on long-term loans, as outlined within the Medium-Term Financial Strategy (MTFS). The Council also takes into account forecast future changes in interest rates when planning how much it can afford to borrow to fund capital expenditure over the medium term (typically three to five years).

The Council minimises its exposure to market risk in respect of investments by investing at fixed rates for longer periods (of up to one year) when interest rates are expected to remain

steady or fall and for shorter periods when interest rates are expected to rise in the short term. The Council has hitherto opted not to take advantage of the potentially higher interest rates which might be available from investing over periods of more than one year in order to minimise its credit and liquidity risk profiles.

During the financial year, and at 31 March 2021, all of the Council's loans and fixed term investments were at fixed rates of interest.

### The Council's borrowing strategy:

The Council's Treasury Management Strategy will determine whether it is possible to make savings in borrowing costs by borrowing over different periods and potentially from different lenders without significantly increasing the Council's exposure to liquidity and market risks. Given the significant cuts to public expenditure, and in particular to local Government funding, the Council's borrowing strategy continues to address the key issue of affordability without compromising the longer-term stability of the debt Portfolio. With short-term interest rates continuing to be at much lower levels overall than long-term rates, it is likely to be more cost-effective in the short-term to either use internal funding or source short-term loan financing.

## Note 40: Capital commitments

At 31 March 2021, the Council has entered into a number of contracts for the construction or enhancement of property, plant and equipment in 2021/22 and future years budgeted to cost £11m. The major commitments are:

Service	Capital commitments
	£000's
Adult Social Care	971
Communities and Wellbeing	214
Customer Services and ICT	125
Development and Planning	285
Education	3,067
Finance and Property	143
Strategy and Governance	46
Transport and Countryside	6,161
Total	11,012

## **Note 41: Prior Period Adjustments**

A review of the Council's Statement of Accounts identified four accounting treatment issues affecting the Comprehensive Income and Expenditure Statement, Balance Sheet, Cash Flow Statement and selected disclosure notes where indicated. The 2019/20 accounts have been restated to reflect these impacts.

Section 106 developer contributions are now included within grant receipts in advance-capital in current liabilities and long-term liabilities. The capital grants unapplied account has been adjusted to take account of these changes.

Assets held for sale have been transferred from long-term assets to current assets.

Short-term deposits with building societies have been transferred from cash and cash equivalents to short-term investments. The 1 April 2019 Restated Balance Sheet (page 31) and 2019/20 Restated Cash Flow Statement (page 32) both reflect this change.

Selected expenditure and income amounts within the People Directorate have been reclassified to ensure consistency with the 2020/21 Comprehensive Income and Expenditure Statement.

Effect on Movement in Reserves Statement	2019/20 as previously stated	Section 106 developer contributions	2019/20 Restated
	£'000	£'000	£'000
Capital Grants Unapplied Account	35,202	(7,380)	27,822
Effect on Movement in Reserves Statement-Usable Reserves	2019/20 as previously stated	Section 106 developer contributions	2019/20 Restated
	£'000	£'000	£'000
Balance at 1 April 2019	71,113	(7,380)	63,733
Other adjustments to General Fund	(70)	0	(70)
Deficit on the provision of services	(9,804)	0	(9,804)
Adjustments between Accounting Basis and Funding Basis under Regulations	16,188	0	16,188
Balance at 31 March 2020	77,427	(7,380)	70,047
		Section 106 developer	2019/20
Effect on Balance Sheet	2019/20 as previously stated	contributions	Restated
	£'000	£'000	£'000
Capital Grants Unapplied Account	35,202	(7,380)	27,822
Grant receipts in advance-capital (current liabilities)	5,478	666	6,144
Grant receipts in advance-capital (long-term liabilities)	235	6,714	6,949
			2019/20
Effect on Balance Sheet	2019/20 as previously stated	Assets held for sale	Restated
	01000	01000	
	£'000	£'000	£'000
Assets held for sale	1,822	(1,822)	0
Assets held for sale Total long-term assets	1,822 <b>1,822</b>	(1,822) <b>(1,822)</b>	0
Assets held for sale Total long-term assets Assets held for sale	1,822 <b>1,822</b> 0	(1,822) (1,822) 1,822	0 <b>0</b> 1,822
Assets held for sale Total long-term assets	1,822 <b>1,822</b>	(1,822) <b>(1,822)</b>	0
Assets held for sale Total long-term assets Assets held for sale	1,822 1,822 0	(1,822) (1,822) 1,822 1,822 Short-term deposits with	0 <b>0</b> 1,822
Assets held for sale Total long-term assets Assets held for sale Total current assets	1,822 <b>1,822</b> 0	(1,822) (1,822) 1,822 1,822	0 0 1,822 1,822 2019/20
Assets held for sale Total long-term assets Assets held for sale Total current assets	1,822 1,822 0 0	(1,822) (1,822) 1,822 1,822 Short-term deposits with building societies	0 0 1,822 1,822 2019/20 Restated
Assets held for sale  Total long-term assets  Assets held for sale  Total current assets  Effect on Balance Sheet  Cash and cash equivalents	1,822 1,822 0 0 2019/20 as previously stated £'000	(1,822) (1,822) 1,822 1,822 1,822 Short-term deposits with building societies £'000	1,822 1,822 2019/20 Restated £'000
Assets held for sale Total long-term assets Assets held for sale Total current assets  Effect on Balance Sheet	1,822 1,822 0 0 2019/20 as previously stated £'000 21,898	(1,822) (1,822) 1,822 1,822 1,822 Short-term deposits with building societies £'000 (6,000)	0 0 1,822 1,822 2019/20 Restated £'000
Assets held for sale  Total long-term assets  Assets held for sale  Total current assets  Effect on Balance Sheet  Cash and cash equivalents	1,822 1,822 0 0 2019/20 as previously stated £'000 21,898	(1,822) (1,822) 1,822 1,822 1,822 Short-term deposits with building societies £'000 (6,000)	0 0 1,822 1,822 2019/20 Restated £'000 15,898 16,000
Assets held for sale  Total long-term assets  Assets held for sale  Total current assets  Effect on Balance Sheet  Cash and cash equivalents  Short-term investments	1,822 1,822 0 0 2019/20 as previously stated £'000 21,898 10,000	(1,822) (1,822) 1,822 1,822 1,822 Short-term deposits with building societies £'000 (6,000) 6,000	1,822 1,822 2019/20 Restated £'000 15,898 16,000
Assets held for sale  Total long-term assets  Assets held for sale  Total current assets  Effect on Balance Sheet  Cash and cash equivalents  Short-term investments	1,822 1,822 0 0 2019/20 as previously stated £'000 21,898 10,000	(1,822) (1,822) 1,822 1,822 1,822 Short-term deposits with building societies £'000 (6,000) 6,000	1,822 1,822 2019/20 Restated £'000 15,898 16,000 2019/20 Restated
Assets held for sale  Total long-term assets  Assets held for sale  Total current assets  Effect on Balance Sheet  Cash and cash equivalents  Short-term investments  Effect on Comprehensive Income and Expenditure Statement	1,822 1,822 0 0 2019/20 as previously stated £'000 21,898 10,000 2019/20 as previously stated £'000	(1,822) (1,822) 1,822 1,822 1,822 Short-term deposits with building societies £'000 (6,000) 6,000  Reclassification £'000	1,822 1,822 2019/20 Restated £'000 15,898 16,000 2019/20 Restated £'000

86,761

Net Expenditure - People Directorate



## Note 42.1: Collection Fund Statement

2019	/20		2020/21	
Council Tax	Business	Collection Fund Income & Expenditure Account	Council Tax	Business
£'000	Rates £'000	, , <b>,</b>	£'000	Rates £'000
£ 000	£ 000		2.000	2.000
		Income		
(118,285)	0	Council Tax receivable	(124,022)	0
0		Business Rates receivable	0	(48,889)
(514)	. , ,	MOD contribution in lieu of Council Tax	(539)	0
(118,799)	(88,047)	Total income	(124,561)	(48,889)
		Contributions towards previous year's Collection Fund deficit:		
0	( )	Central Government	0	0
(1,135)		West Berkshire Council	(1,473)	(3,715)
(136)		Thames Valley Police Authority	(194)	0
(48)		Royal Berkshire Fire Authority	(62)	(33)
(1,319)	(2,634)		(1,729)	(3,748)
		Francistus.		
		Expenditure Precepts and demands:		
0	21 167	Central Government	0	43,525
102,111		West Berkshire Council	106,488	43,525
13,413		Thames Valley Police Authority	14,103	42,033
4,310		Royal Berkshire Fire Authority	4,408	870
119,834	84,667		124,999	87,048
110,004	0-1,001		12-1,000	01,040
		Charges to the Collection Fund:		
0	498	Transitional Relief Payment	0	1,208
155	383	Write-offs of uncollectable amounts	15	214
340	13	Increase/(decrease) in allowance for impairment	250	237
0	2,598	Increase/(decrease) in allowance for appeals	0	807
0	259	Charge to the General Fund for allowable collection costs for Business Rates	0	259
0	0	Charge to the General Fund for Section 13A(1)(c) Discretionary Council Tax reliefs	369	0
495	3,751		634	2,725
	_	Apportionment of previous year's Collection Fund deficit:	_	
0		Central Government	0	456
0		West Berkshire Council	0	0
0		Thames Valley Police Authority	0	0
0		Royal Berkshire Fire Authority	0	0
0	1,230		0	456
119,010	87.014	Total expenditure	123,904	86,481
,	,		120,000	,
		Movements on the Collection Fund:		
211	(1,033)	(Surplus)/deficit arising during the year	(657)	37,592
2,163	6,519	Deficit brought forward at 1 April	2,374	5,486
2,374	5,486	Deficit carried forward at 31 March	1,717	43,078

#### Note 42.2: Collection Fund Distribution of Deficit

The increase in the year-on-year Business Rates deficit reported is due to a decrease in collection rates, a contributory factor being the Covid-19 pandemic. This increase is offset by the presence of £20.8m of Section 31 grant reliefs within Earmarked General Fund Reserves. This sum will support the funding of this deficit in future financial years.

201	9/20		2	020/21
Council Tax	Business Rates	Collection Fund deficit carried forward-31 March	Council Tax	Business Rates
£'000	£'000		£'000	£'000
0	93	Central Government	0	20,990
2,025	5,338	West Berkshire Council	1,465	21,657
265	0	Thames Valley Police Authority	191	0
84	55	Royal Berkshire Fire Authority	61	431
2,374	5,486		1,717	43,078

## Note 42.3: Council Tax Bandings

Coun	cil Tax base		Band	Net dwellings	Multiplier	Band D equivalent
	Disabled	Α		2.00	5/9	1.12
	up to £40,000	Α		1,947.07	6/9	1,298.06
over £40,000	up to £52,000	В		4,597.42	7/9	3,575.79
over £52,000	up to £68,000	С		16,558.18	8/9	14,718.34
over £68,000	up to £88,000	D		15,704.69	9/9	15,704.69
over £88,000	up to £120,000	E		9,887.54	11/9	12,084.77
over £120,000	up to £160,000	F		6,475.83	13/9	9,353.98
over £160,000	up to £320,000	G		4,394.68	15/9	7,324.47
over £320,000		Н		703.28	18/9	1,406.57
				60,270.68	_	65,467.79
	Adjustment for los	ses on collection			x	0.996
	Council Tax base	e				65,205.90

## Note 42.4: Business Rates Multiplier

2019/20	2020/21
Rateable value	
£'000	£'000
100,480 Business Rates gross rateable value	98,726
50.4p Standard Business Rate	51.2p
49.1p Small Business Rate	49.9p
(12,433) Reliefs and transitions	(49,837)
88,047 Net Business Rates receivable	48,889

## Glossary of Terms

**12-month expected credit losses** – The expected credit losses for a financial asset that are projected for the possible default events that might happen only in the next financial year.

Academy school – State-funded schools for which the Council has no responsibility but which are often created by being transferred from the Council's control.

Accounting Code of Practice – The Code of Practice on Local Authority Accounting in the United Kingdom, published annually by CIPFA. It contains the provisions that the Council must comply with in preparing the Statement of Accounts.

Accounting standards – The pronouncements of standard setting bodies that local authorities are required to follow (subject to adaptation by the Accounting Code). Primarily the IFRS framework administered by the International Accounting Standards Board.

Accounting policies – The specific principles, bases, conventions, rules and practices the Council applies in preparing and presenting the financial statements.

Accounts and Audit Regulations 2015 – The statutory rules that establish requirements for internal control and financial systems and specify the arrangements for the annual accounts and audit process.

Accruals accounting – A basis of accounting in which the effects of transactions and other events on an authority's resources are accounted for when the effects occur; not when the relevant cash receipts or payments take place. For instance, employee costs are treated as an expense as

employees provide services to the authority, not when salaries are paid.

Actuarial gains and losses – Changes in the Council's pension's liabilities calculated at the end of the previous year as a result of actual events being different from those predicted by the actuary or because the actuary has updated their assumptions.

**Actuary** – The expert engaged by the Council to calculate its pension's liabilities.

Adjustment account – A statutory reserve in the Balance Sheet that allows the General Fund Total to be managed so that expenditure can have an impact on the setting of council tax in a different year from that in which it would be an expense under proper accounting practices.

Administering authority – An authority that is responsible for administering a pension fund under the Local Government Pension Scheme.

Amortisation – The spreading of the cost of an asset over a number of financial years to fairly represent the period over which the Council benefits from the asset.

Amortised cost – A method of measuring financial instruments that ignores changes in fair value but takes into account the spreading of transactional costs over the instrument term and the impact of any concessionary interest rates.

Annual Governance Statement – A statement published with the Statement of Accounts prepared in accordance with the CIPFA/SOLACE publication Delivering Good Governance in Local Government: Framework, It assesses the effectiveness of the

arrangements the Council has put in place to govern decision-making and accountability.

Assets – Present economic resources controlled by the Council as a result of past events. Assets include the Council's property, cash and investments and sums owed by other parties.

Asset held for sale – An asset (or group of assets and liabilities) whose value will be recovered principally through sale rather than through its continued use in the provision of services.

Assets under construction – Property, plant and equipment that is being constructed for use by the Council but which is not yet operational.

**Billing authority** – An authority that is responsible for administering the collection of council tax and business rates, including issuing bills and distributing amounts collected to other authorities.

Business rates – The tax raised on non-domestic properties, based each year on a multiplier set by the Government applied to an assessment of the value of the property.

Business rates retention – The system under which the Council is able to keep a proportion of the business rates raised in any year in excess of a baseline measure.

Capital expenditure – The expenditure incurred by the Council that is intended to provide longer-term benefits and qualifies to be paid for from capital resources, rather than charged to revenue as it is incurred. The definition covers expenditure that results in the recognition of non-current assets in the Balance sheet and other transactions specified within Government regulations.

Capital financing – The Council's arrangements for meeting the cost of capital expenditure, covering capital grants and contributions, capital receipts and charges to revenue over the period that will benefit from the expenditure.

Capital Financing Requirement – The measure of the Council's capital expenditure that has yet to be financed, as defined in the Prudential Code. It increases as capital expenditure is incurred and reduces when resources are set aside as capital finance.

**Capital grants** – Grants given to meet the cost of capital expenditure.

Capital Grants Unapplied Account – The total in the Balance Sheet of capital grants that have not yet been used and will have to be repaid if conditions for their use are not met.

Capital programme – The Council's plans for capital expenditure, usually detailing the individual projects that are to be carried out, their budgeted cost and the expenditure incurred to date on them.

Capital receipts – Income received from the sale of non-current assets (particularly property) and from other transactions specified in Government regulations. Their use is largely restricted to financing capital expenditure.

Capital Receipts Reserve – The reserve in the Balance Sheet that holds the capital receipts that have yet to be applied to financing capital expenditure.

**Cash** - Notes and coins held by the Council and money in bank accounts that can be withdrawn on demand.

Cash equivalents – Investments that are comparable to cash, being short-term, highly liquid

and readily convertible to known amounts of cash and unlikely to change in value.

**CIPFA** – The Chartered Institute of Public Finance and Accountancy - the accountancy body primarily concerned with public services that issues guidance on accounts preparation for local authorities.

Collection Fund – The separate accounting arrangements for the collection of council tax and business rates and the sharing of the proceeds between the Council, Government and other public bodies.

Community assets – Property, plant or equipment that the Council intends to hold in perpetuity that has no determinable life (such as open spaces) and which may have restrictions on its disposal (excluding heritage assets).

**Community schools -** State-funded schools for which the Council is responsible for owning the land and buildings, employing the staff and determining admissions.

**Componentisation -** The process of splitting an asset into its component parts so that depreciation can be calculated separately for components with different useful lives.

Contingent asset – An asset that the Council might be able to recognise as a result of event that has happened before the year-end, but whose existence will not be confirmed until an uncertain future occurrence (not wholly within the Council's control) either takes place or does not.

Contingent liability – A possible obligation for the Council that arises as a result of an event that has happened before the year-end, but whose existence will not be confirmed until an uncertain future occurrence (not wholly within the Council's control) either takes place or does not.

Cost of services – The line in the Comprehensive Income and Expenditure Statement that summarises the Council's net expenditure on providing services, before considering non-service specific items.

Council tax – The tax raised on households, based each year on the position of the property in eight valuation bands A to H.

Credit risk – The risk that a party that the Council has lent money to or has made an investment with will not repay some or all of the loan or investment.

**Creditors** – The organisations and individuals that the Council owes money to.

Current asset – An asset that the Council expects to realise or consume in the provision of services within the next twelve months.

Current liability – A liability that the Council expects to settle within the next twelve months.

**Debtors** – The organisations and individuals that owe the Council money.

**Dedicated Schools Grant (DSG)** – The Government funding provided to the Council to support the Schools Budget.

Dedicated Schools Grant (DSG) Adjustment Account – An adjustment account that accumulates overspends on the Schools Budget. This is an unusable reserve.

**Deficit** – An excess of expenditure over income.

**Defined benefit scheme** – A pension scheme where the future benefits receivable by pensioners are guaranteed and sufficient contributions have to be paid into the fund to ensure that payments will be affordable.

Defined contribution scheme – A pension scheme where the contributions payable into the fund are fixed and the benefits receivable by pensioners will depend upon the assets that the fund has accumulated to pay them.

**Depreciated historical cost** – A measurement basis for items of property, plant and equipment reflecting the cost of acquiring an asset and any subsequent enhancement less the depreciation charged over the asset's life to date.

Depreciated replacement cost – A valuation method for items of property, plant and equipment based on the current cost of replacing an asset with a modern equivalent, less deductions for the physical deterioration of the asset.

**Depreciation** – The charge made for the use of an item of property, plant or equipment during the year, based on the systematic allocation of its depreciable amount over its useful life.

**Derecognition** – The process by which assets and liabilities are removed from the Balance Sheet, as a result of being disposed of, consumed or settled.

**Direct revenue financing** – Financing capital expenditure from revenue rather than from capital resources.

**Earmarked reserves** – Amounts of revenue reserves that have been identified as cover for future spending plans or contingencies.

Existing use value (EUV) – A basis for valuing property, plant and equipment that estimates a sale price for an asset disregarding potential alternative uses and any other characteristics of the asset that would make its market value different from the expenditure needed to replace the remaining service potential at least cost.

Fair value – The price that would be received to sell an asset (or paid to transfer a liability) in an orderly transaction between market participants.

Fair value through other comprehensive income financial assets – Investments for which gains and losses in fair value are recognised on the Balance Sheet but do not impact on the Council's income as they arise but only when the investment matures or is sold. Defined as financial assets that are held within a business model whose objective is achieved by both collecting contractual cash flows and selling investments, and which have the form of a basic lending arrangement.

#### Fair value through profit or loss financial assets

 Defined as financial assets that do not qualify for measurement at amortised cost or fair value through other comprehensive income. Movements in their fair value are recognised as income and expenditure when they arise.

**Finance lease** – A lease whose terms transfer to the lessee substantially all the risks and rewards that an owner of property would have.

Financial instrument – A contract that gives one party a financial asset and the other party a financial liability (or an equity instrument), such as a loan, credit terms for the purchase of goods or services or a share in a company.

**Foundation schools** – State-funded schools for which the Council has no responsibility for owning the land and buildings, employing the staff or determining admissions.

**General Fund** – The fund into which the Council pays all its revenue income and from which it incurs all its revenue expenditure, unless specifically mandated by law not to.

Heritage assets – Assets with historical, artistic, scientific, technological, geophysical or environmental qualities that are held and maintained principally for their contribution to knowledge and culture (such as historic buildings, museum collections and public art).

Historical cost – An accounting convention based upon the amounts that items actually cost to acquire or construct and the cost of their subsequent enhancement, rather than the values that they currently have.

IAS – International Accounting Standard - the title for the various standards issued by the IASB before 2003.

IASB – International Accounting Standards Board

**IFRIC** – The title of interpretations of IFRS issued by the IFRS Interpretations Committee and its predecessors

IFRS – International Financial Reporting Standards - the suite of standards issued by the IASB that form the basis for the Code of Practice on Local Authority Accounting. Also the title for the various individual standards issued by the IASB from 2003 onwards.

Impairment – A fall in the value of an asset to the Council (whether it will be sold or continue in use) below the amount it is recorded in the Balance Sheet.

Intangible assets – Assets that do not have physical substance, such as computer software, licences and websites supporting the Council's services.

Inventories – Assets such as raw materials, building supplies and retail stock that will be used to produce goods or provide services or be sold as part of the Council's normal activities.

Investment property – Land and/or buildings held solely to earn rentals or to benefit from increases in their value (or both), and not for use in the production or supply of goods or services, for administrative purposes or for sale as part of the Council's normal business.

Lease – An arrangement under which a lessor conveys the right to use an asset to a lessee in return for a payment or series of payments. The definition can include arrangements that are not leases in the legal sense.

Lease liabilities – The amounts recognised in the Balance Sheet for the payments the Council is due to make as lessee under finance leases.

Lease receivables – The amounts recognised in the Balance Sheet for the payments the Council is due to receive as lessor under finance leases.

Lease term – The non-cancellable period for which a lessee has contracted to lease an asset, together with periods covered by options for the lessee to extend, where it is reasonably certain when the lease is entered into that the lessee will exercise the options.

**Lessee** – The party to a lease acquiring the right to use the leased asset.

**Lessor** – The party to a lease that owns the asset and conveys the right to use it to the lessee.

LGPS – The Local Government Pension Scheme - the scheme that most officers of the Council are members of.

**Liabilities** – Liabilities are present obligations of the Council to transfer an economic resource as a result of past events. They include borrowings and amounts owed by the Council.

**Liquidity risk** – The risk that the Council might at any time not have sufficient cash to make payments that are due.

Long term asset – An asset that the Council does not expect to realise or consume in the provision of services within the next twelve months.

**Long term liability** – A liability that the Council does not expect to settle within the next twelve months.

Market risk – The risk that the Council might make losses on financial instruments from adverse movements in market prices, such as changes in variable interest rates or quoted prices for investments.

MRP (Minimum Revenue Provision) – The method by which capital expenditure is financed by setting aside amounts from revenue over the useful life of the relevant asset (or in accordance with some other methodology that prudently approximates this).

Net assets – The amount by which assets in the Balance Sheet exceed liabilities.

Non-current asset – An asset that the Council does not expect to realise or consume in the provision of services within the next twelve months.

Non-current liability – A liability that the Council does not expect to settle within the next twelve months.

Operating leases – Any lease that does not meet the definition of a finance lease.

#### Other comprehensive income and expenditure

 Items in the Comprehensive Income and Expenditure Statement that do not arise as a result of the provision of services but from revaluations of assets and remeasurements of net pensions liabilities. Outturn – An actual financial outcome, usually used in relation to expenditure incurred against a budget.

Past service cost – The change in pension's liabilities relating to employee service in previous years as result of changes to the pension scheme or the ending of the Council's responsibility for employees transferred to another organisation.

PFI (Private Finance Initiative) – Contracts under which an operator constructs or enhances an asset and then provides services on behalf of the Council through the use of that asset in return for payment. Payments are normally based on a fixed annual sum but can be reduced if the operator does not achieve targets for availability of the asset or standards of service. The arrangement usually includes transfer of ownership of the asset to the Council at the end of the contract.

**Pooled budget** – An arrangement where two or more organisations contribute resources and agree how they will be spent so as to meet common objectives.

**Precept -** A statutory annual demand from another authority for funding which a billing authority will meet by raising council tax.

**Prepayments** – Payments made by the Council in advance of goods or services being supplied.

Property, plant and equipment – A class of assets with physical substance that are held for use in the production or supply of goods and services, for rental to others, or for administrative purposes (and expected to be used for more than one year).

Provision – A liability of the Council where there is uncertainty about when it will be settled and/ or how much the Council will have to pay. The estimated amount that will be required to settle the liability is charged as an expense when the Council recognises the obligation.

**Prudential Code** – The Code of Practice for capital financing issued by CIPFA. The Council is required by law to have regard to the Code when taking decisions about incurring capital expenditure and taking out borrowing.

**PWLB** (Public Works Loan Board) – A lending facility operated on behalf of HM Treasury that provides loans to local authorities and other public bodies.

Related parties – Persons or entities with which the Council has a relationship, such as a company in which the Council has an interest or an organisation that is controlled by a member or chief officer.

Reserves – The balances in the Balance Sheet that show variously the revenue and capital resources available to support the provision of services by the Council, the cumulative effect of statutory adjustments to manage the availability of those resources for particular financial years, and balances of revaluation gains and losses on assets that have yet to be realised.

Residual value – The amount that an item of property, plant or equipment could be sold for (less costs of disposal), if it were in the condition expected at the end of its useful life.

Revenue expenditure – Expenditure on the day-today costs of providing services. Defined technically as the expenditure of the Council that does not meet the definition of capital expenditure.

REFCUS (revenue expenditure funded from capital under statute) – Expenditure that would normally be charged to revenue resources but which Government regulations allow to be treated as capital expenditure and funded from capital receipts or MRP.

RICS – Royal Institution of Chartered Surveyors - responsible for the professional standards applied in valuing local government property.

**RSG** – Revenue Support Grant - Government funding for general revenue expenditure, given to authorities deemed to have insufficient income from other sources.

Section 106 receipts – Monies received from developers and other parties to compensate for the adverse impact of granting planning permission (e.g. building a school to service a new housing development).

**SeRCOP** – CIPFA's Service Reporting Code of Practice, which provides a standard classification for local government services and guidance on how to assign expenditure to those services.

**Specific government grant** – Grant that is required to be applied to revenue expenditure meeting criteria specified by the donor.

Surplus – An excess of income over expenditure.

**Surplus assets** – Property, plant or equipment that is not being used to provide services but that does not meet the criteria for an investment property or an asset held for sale.

Surplus/deficit on the provision of services – The line in the Comprehensive Income and Expenditure Statement that summarises the Council's net expenditure on providing services, after considering non-service specific items.

**Unusable reserves** – The reserves in the Balance Sheet that are not balances of usable resources, comprising revaluation reserves and adjustment accounts. **Usable reserves** – The reserves in the Balance Sheet that are balances of usable resources, both revenue and capital.

**Useful life** – The period for which an asset is expected to be available for use by the Council.

Voluntary aided schools – Schools for which the Council is responsible for funding their running costs and the majority of capital expenditure but another party (usually a faith-based organisation) is responsible for employing the staff and administering admissions and owns the land and buildings.

Voluntary controlled schools – State-funded schools for which the Council is responsible for employing the staff and administering admissions, but the land and buildings are owned by another party (usually a faith-based organisation).